

NOTE

All dimensions should be checked on site.
Do not scale off this drawing.
Any drawing errors or divergences should be brought to the attention of the originator of this drawing.

Revision

- 14.11.2016 (PL) Submission

PLANNING

Reiach and Hall Architects

Inverness Justice Centre

Planning Drawings - General Layouts Site Plan

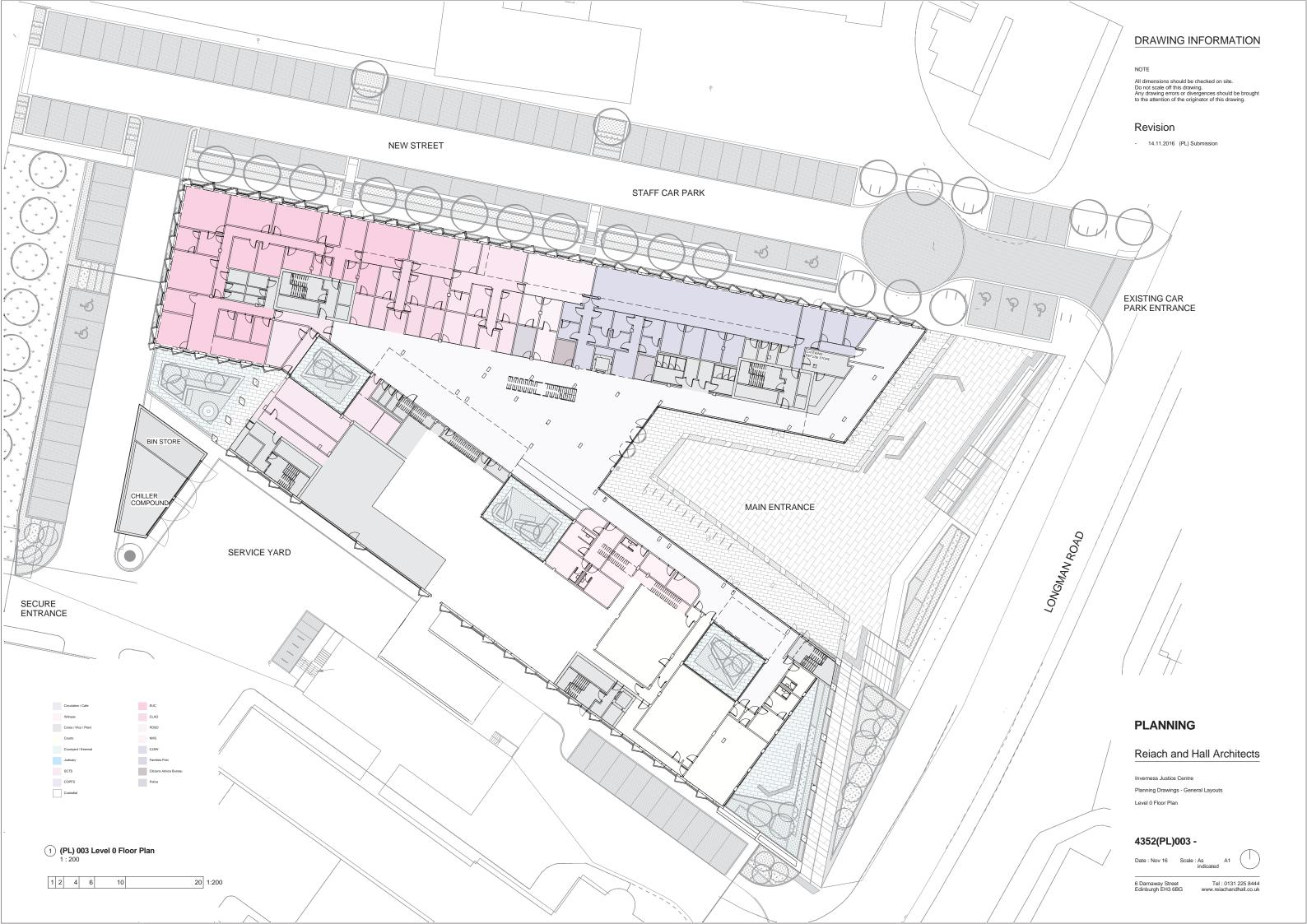
4352(PL)002 -



Tel: 0131 225 8444 www.rejachandhall.co.uk

Red Line Boundary

2 4 6 10 20 50 1:500





All dimensions should be checked on site.
Do not scale off this drawing.
Any drawing errors or divergences should be brought to the attention of the originator of this drawing.

- 14.11.2016 (PL) Submission

PLANNING

Reiach and Hall Architects

Inverness Justice Centre

Planning Drawings - General Layouts

4352(PL)004 -

Tel: 0131 225 8444 www.reiachandhall.co.uk

Extent of Photovoltaics in accordance with Section 6 Q Courtyard D Courtyard 1 (PL) 005 Level 2 Floor Plan 1:200

Cores / Wcs / Plant

1 2 4 6

20 1:200

DRAWING INFORMATION

NOTE

All dimensions should be checked on site.
Do not scale off this drawing.
Any drawing errors or divergences should be brought to the attention of the originator of this drawing.

Revision

- 14.11.2016 (PL) Submission

PLANNING

Reiach and Hall Architects

Inverness Justice Centre

Planning Drawings - General Layouts

Level 2 Floor Plan

4352(PL)005 -



Tel: 0131 225 8444 www.rejachandhall.co.uk

Extent of Photovoltaics in accordance with Section 6 Extent of Photovoltaics in accordance with Section 6 Extent of Photovoltaics in accordance with Section 6 Courtyard Rooflights associated with court design Rooflights associated with court design Courtyard Extent of Photovoltaics in accordance with Section 6 Rooflights associated with court design Rooflights associated with court design (PL) 006 Level 3 Floor Plan 1:200

1 2 4 6

20 1:200

DRAWING INFORMATION

NOTE

All dimensions should be checked on site.
Do not scale off this drawing.
Any drawing errors or divergences should be brought to the attention of the originator of this drawing.

Revision

- 14.11.2016 (PL) Submission

PLANNING

Reiach and Hall Architects

Inverness Justice Centre

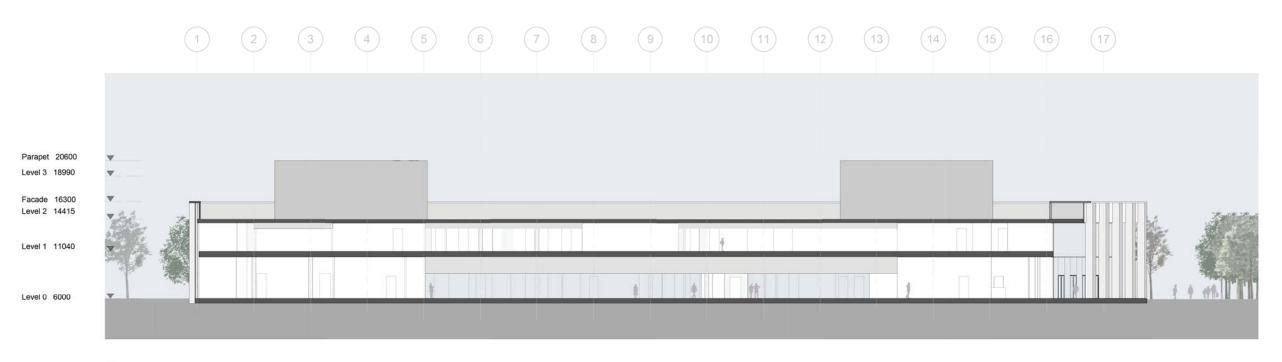
Planning Drawings - General Layouts

Level 3 Roof Plan

4352(PL)006 -







2 Section BB Circulation towards Offices

1 2 4 6 10 20 1:200

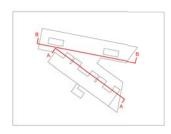
DRAWING INFORMATION

NOTE

All dimensions should be checked on site.
Do not scale off this drawing.
Any drawing errors or divergences should be brought to the attention of the originator of this drawing.

Revision

- 14.11.2016 (PL) Submission



PLANNING

Reiach and Hall Architects

Inverness Justice Centre

Planning Drawings - General Layouts

Long Sections

4352(PL)007 -

Date : Nov 16 Scale : 1 : 200

6 Darnaway Street

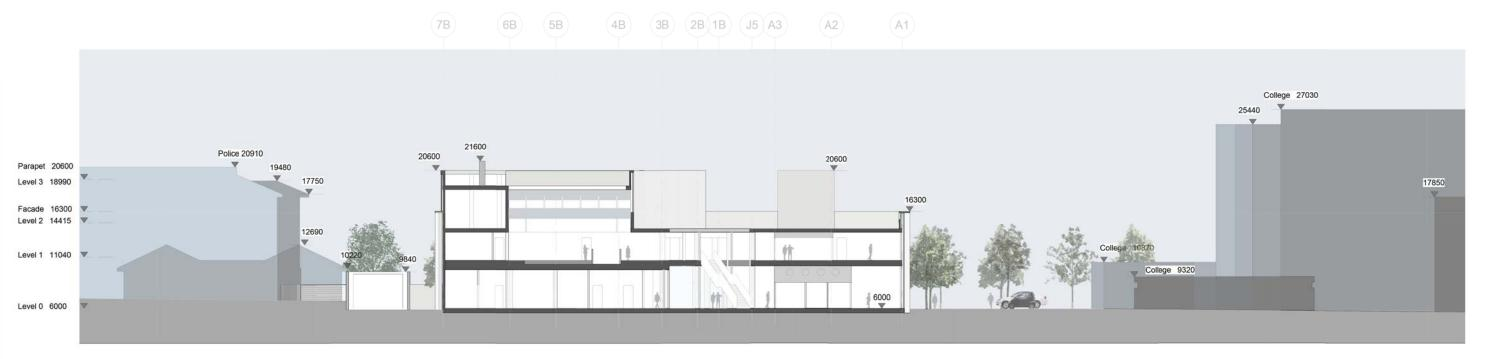
Tel: 0131 225 8444

NOTE

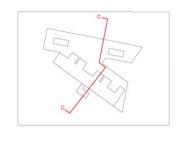
All dimensions should be checked on site.
Do not scale off this drawing.
Any drawing errors or divergences should be brought to the attention of the originator of this drawing.

Revision

- 14.11.2016 (PL) Submission



(PL)008 Cross Section through the Court and Offices 1:200



PLANNING

Reiach and Hall Architects

Inverness Justice Centre

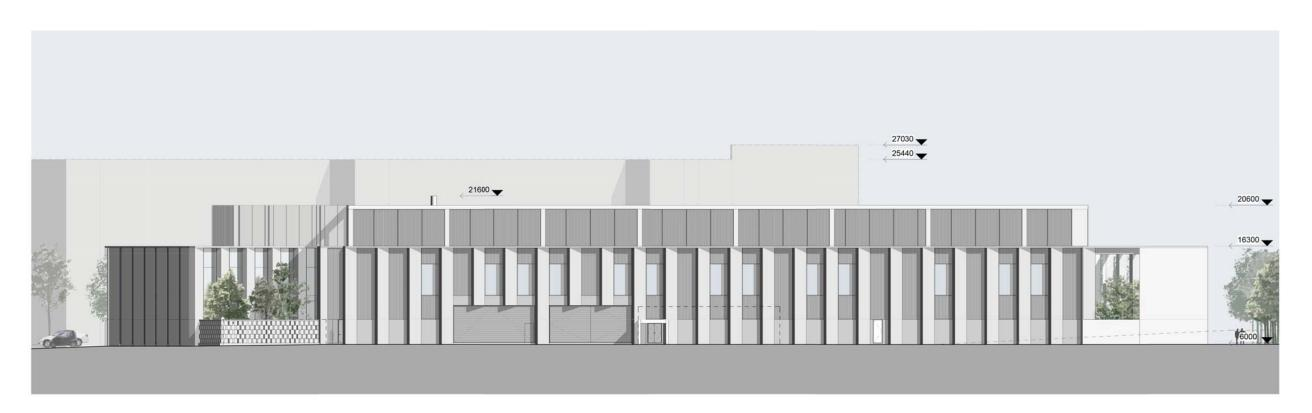
Planning Drawings - General Layouts

Cross Section showing Surrounding Context

4352(PL)008 -



1 North Elevation 1:200



2 South Elevation 1:200

1 2 4 6 10 20 1:200

DRAWING INFORMATION

NOTE

All dimensions should be checked on site.
Do not scale off this drawing.
Any drawing errors or divergences should be brought
to the attention of the originator of this drawing.

Revision

- 14.11.2016 (PL) Submission

MATERIALS LEGEND

Profiled precast cladding panels polished finish to 2.5m high, textured / matt finish apove.

Precast columns to entrance colonnade polished finish to 2.5m high, textured / matt finish above

Perforated anodised aluminium overpanels to insulated cladding panels and weathered ventilation louvres - all anodised to match curtain wall.

Propreitary curtain wall system. Metal components anodised aluminium. Low-E coaling and solar control to clear glazing

Perforated anodised aluminium overpanels to Weathered Ventilation Louvres - all anodised to match curlain wall.

Perforated precast wall to external courtyard spaces

Perforated precast and glazed wall to tribunal stair core

PLANNING

Reiach and Hall Architects

Inverness Justice Centre

Planning Drawings - General Layouts

ELEVATIONS 1

4352(PL)009 -

6 Darnaway Street

Tel: 0131 225 8444 www.reiachandhall.co.uk



1 West Elevation 1:200



2 East Elevation 1:200

1 2 4 6 10 20 1:200

DRAWING INFORMATION

NOTE

All dimensions should be checked on site. Do not scale off this drawing. Any drawing errors or divergences should be brought to the attention of the originator of this drawing.

Revision

- 14.11.2016 (PL) Submission

MATERIALS LEGEND

Profiled precast cladding panels polished finish to 2.5m high, textured / matt finish apove.

Precast columns to entrance colonnade polished finish to 2.5m high, textured / matt finish above

Perforated anodised aluminium overpanels to insulated cladding panels and weathered ventilation louvres - all anodised to match curtain wall.

Propreitary curtain wall system. Metal components anodised aluminium. Low-E coating and solar control to clear glazing

Perforated anodised aluminium overpanels to Weathered Ventilation Louvres - all anodised to match curtain wall.

Perforated precast wall to external courtyard spaces

Perforated precast and glazed wall to tribunal stair core

PLANNING

Reiach and Hall Architects

Inverness Justice Centre

Planning Drawings - General Layouts

ELEVATIONS 2

4352(PL)010 -

Date : Nov 16 Scale : 1 : 200 A1

6 Darnaway Street

Tel: 0131 225 8444 www.rejachandhall.co.uk



1 Colonnade (North) Elevation with Part Section



3 South West Elevation with Part Section 1:200



2 Colonnade (South) Elevation with Part Section



West (Colonnade) Elevation with Part Section 1: 200

NOTE

All dimensions should be checked on site.
Do not scale off this drawing.
Any drawing errors or divergences should be brought to the attention of the originator of this drawing.

Revision

- 14.11.2016 (PL) Submission

MATERIALS LEGEND

| Profiled precast cladding panels |
|----------------------------------|
| polished finish to 2.5m high, |
| textured / matt finish above. |

Precast columns to entrance colonnade polished finish to 2.5m high, textured / matt finish

Perforated anodised aluminium overpanels to insulated cladding panels and weathered ventilation louvres - all anodised to match curtain wall.

Propreitary curtain wall system.
Metal components anodised
aluminium. Low-E coating and
solar control to clear glazing

Perforated anodised aluminium overpanels to Weathered Ventilation Louvres - al anodised to match curlain wall.

Perforated precast wall to external courtyard spaces

Perforated precast and glazed wall to tribunal stair core

PLANNING

Reiach and Hall Architects

Inverness Justice Centre

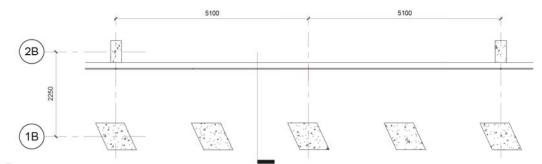
Planning Drawings - General Layouts

ELEVATIONS 3

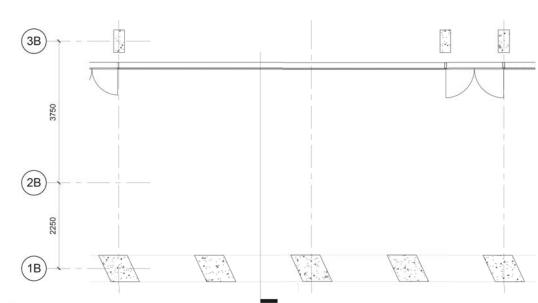
4352(PL)011 -



1 Typ. Colonnade - North Elevation 1:50

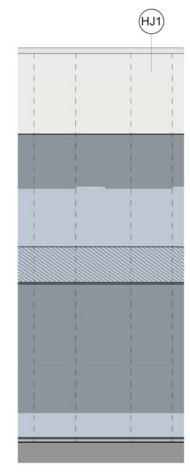


4 Level 1 - Typ Bay Plan 1:50

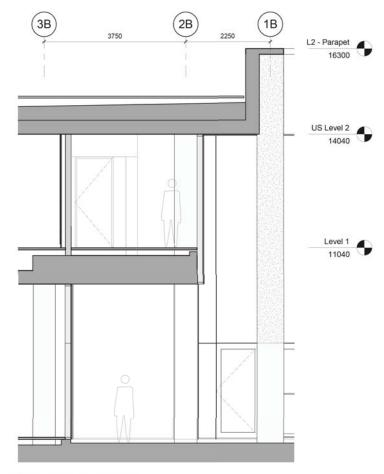


5 Level 0 - Typ. Bay Plan

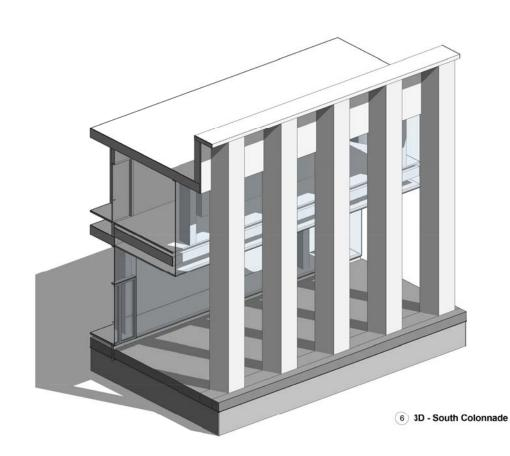




2 Part Bay Elevation - Columns omitted 1:50



3 Typ. Section - Colonnade 1:50



DRAWING INFORMATION

NOTE

All dimensions should be checked on site.
Do not scale off this drawing.
Any drawing errors or divergences should be brought to the attention of the originator of this drawing.

Revision

MATERIALS LEGEND

Precast concrete cladding panels & columns - polished finish

Precast concrete columns -

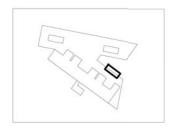
Insulated cladding panels and weathered ventilation louvres - anodised to match curtain wall.

Perforated anodised aluminium overpanels to match curtain wall.

Perforated anodised aluminium overpanels to match curtain wall.

Proprietary curtain wall system. Metal components anodised aluminium. Low-E coating and solar control to clear glazing

Insulated glass blanking panel



PLANNING

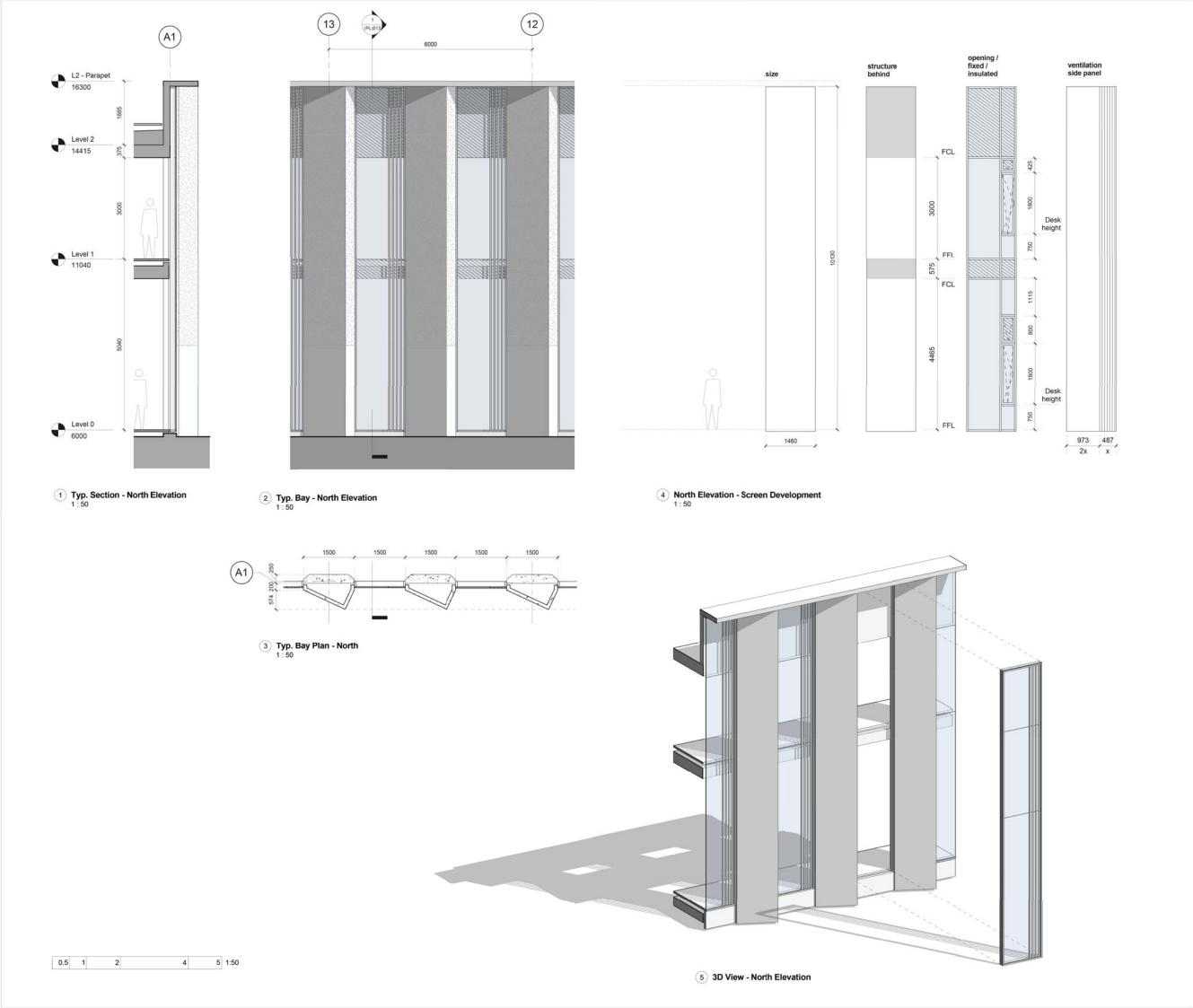
Reiach and Hall Architects

Inverness Justice Centre BAY STUDIES Colonnades

4352(PL) 012

Date : Nov 16 Scale : As Al indicated

Tel: 0131 225 8444



NOTE

All dimensions should be checked on site.
Do not scale off this drawing.
Any drawing errors or divergences should be brought to the attention of the originator of this drawing.

Revision

MATERIALS LEGEND

Precast concrete cladding panels & columns - polished finish

Precast concrete columns -textured / matt finish

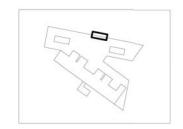
Insulated cladding panels and weathered ventilation louvres - anodised to match curlain wall.

Perforated anodised aluminium overpanels to match curtain wall.

Perforated anodised aluminium overpanels to match curtain wall.

Proprietary curtain wall system. Metal components anodised aluminium. Low-E coating and solar control to clear glazing

Insulated glass blanking panel



PLANNING

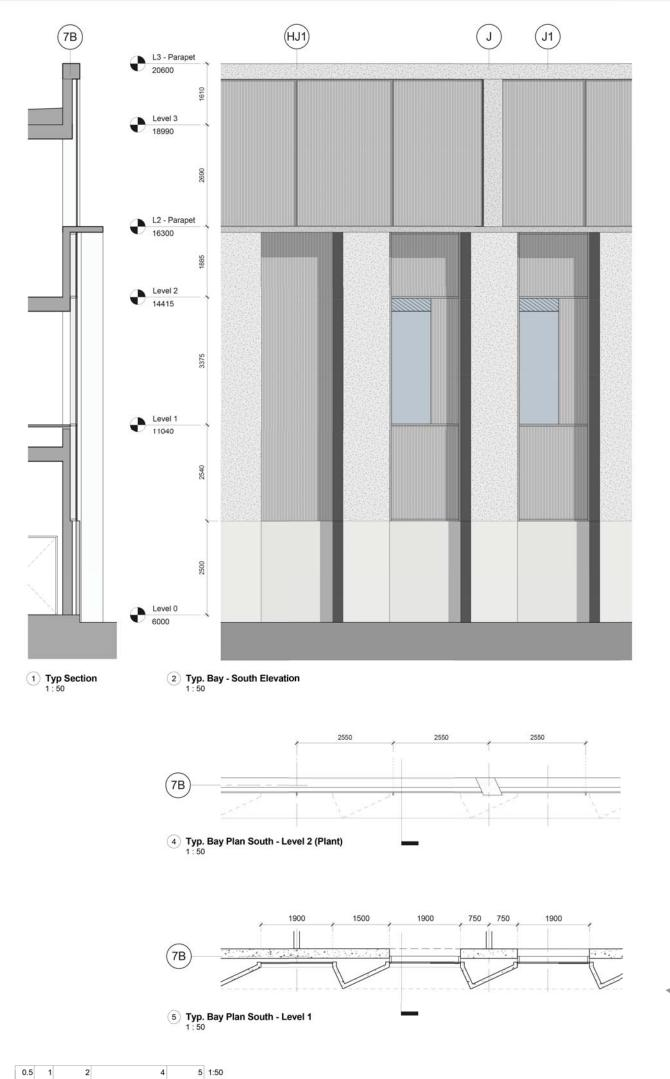
Reiach and Hall Architects

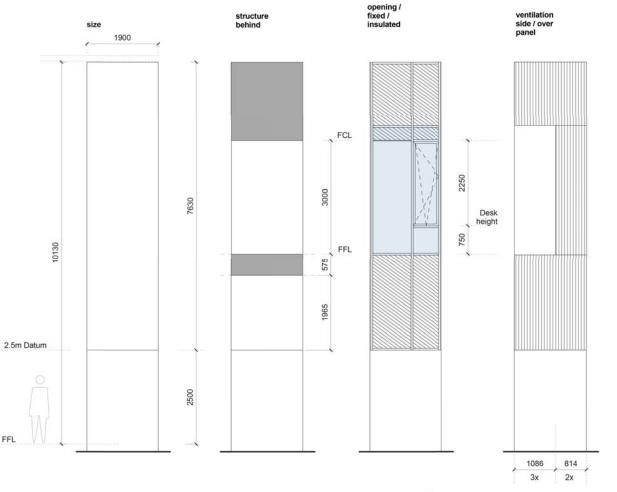
Inverness Justice Centre BAY STUDIES North Facade

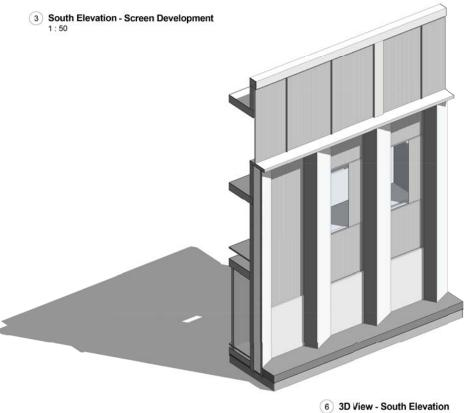
4352(PL)013

Date : Nov 16 Scale : As A1 indicated

Tel: 0131 225 8444







NOTE

All dimensions should be checked on site.
Do not scale off this drawing.
Any drawing errors or divergences should be brought to the attention of the originator of this drawing.

Revision

MATERIALS LEGEND

Precast concrete cladding panels & columns - polished finish

Precast concrete columns - textured / matt finish

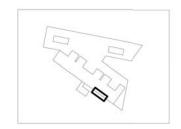
Insulated cladding panels and weathered ventilation louvres - anodised to match curtain wall.

Perforated anodised aluminium overpanels to match curtain wall.

Perforated anodised aluminium overpanels to match curtain wall.

Proprietary curtain wall system.
Metal components anodised
aluminium. Low-E coaling and

Insulated glass blanking panel



PLANNING

Reiach and Hall Architects

Inverness Justice Centre
BAY STUDIES
South Facade

4352(PL)014

Date : Nov 16 Scale : As A1 indicated

6 Darnaway Street

Tel : 0131 225 8444