



Social Media Analytics

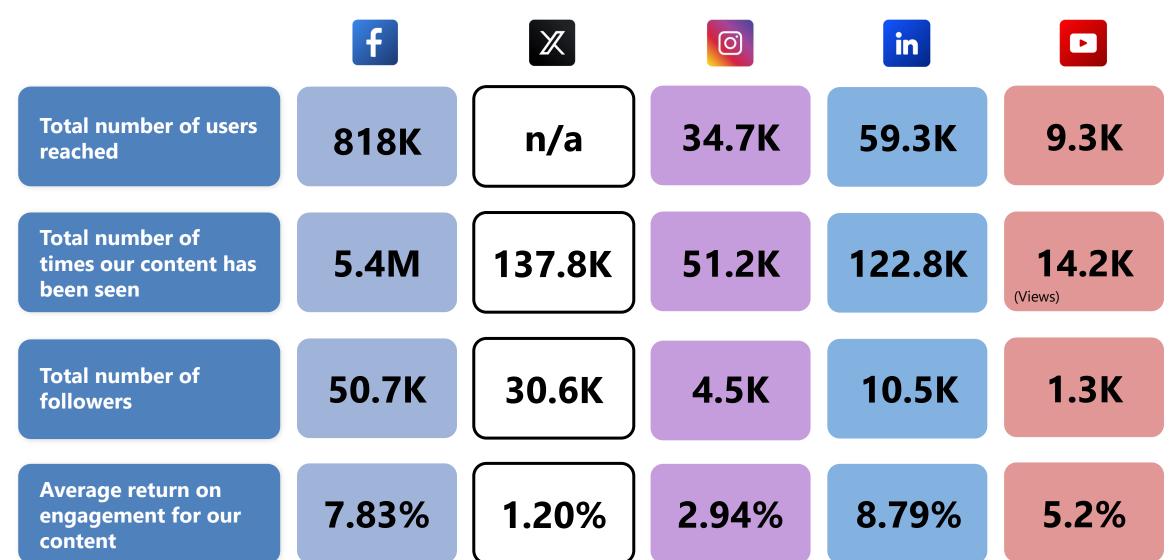
Q4 (January to March) 2024/25

The Highland Council uses six social media channels – Facebook, X (Twitter), Instagram, YouTube, LinkedIn, and Flickr.

This report provides an analysis of our social media for Q4 2024/25.



Q4 2024/25 overview

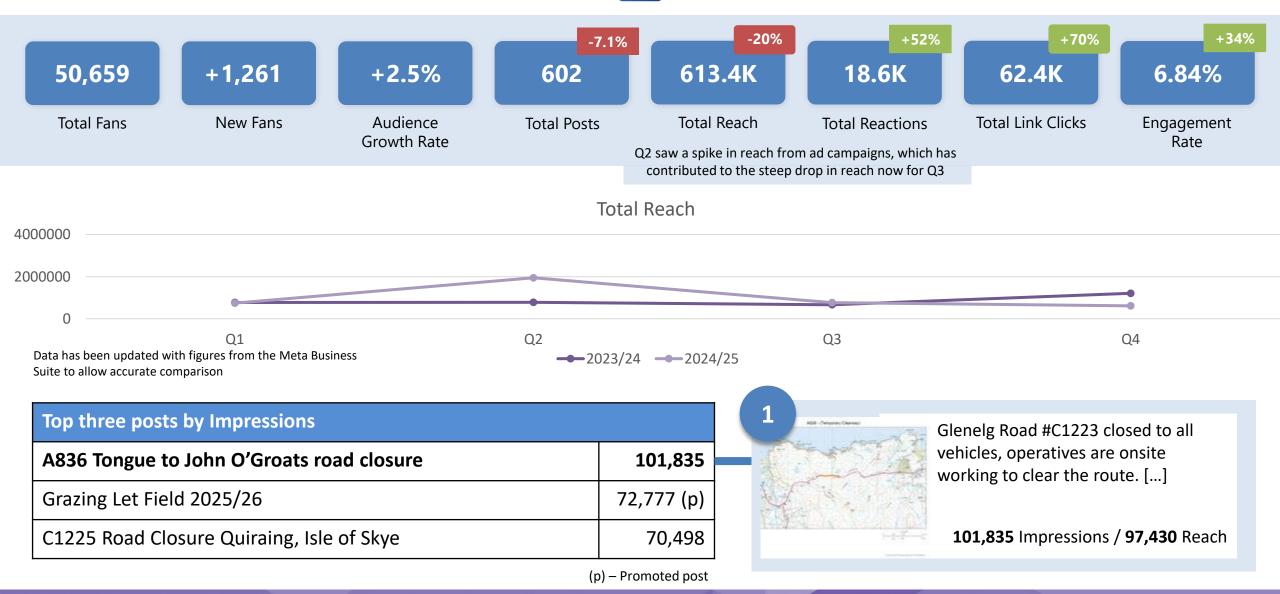


A good rate is between 1 and 3%

Social Dashboard - Facebook

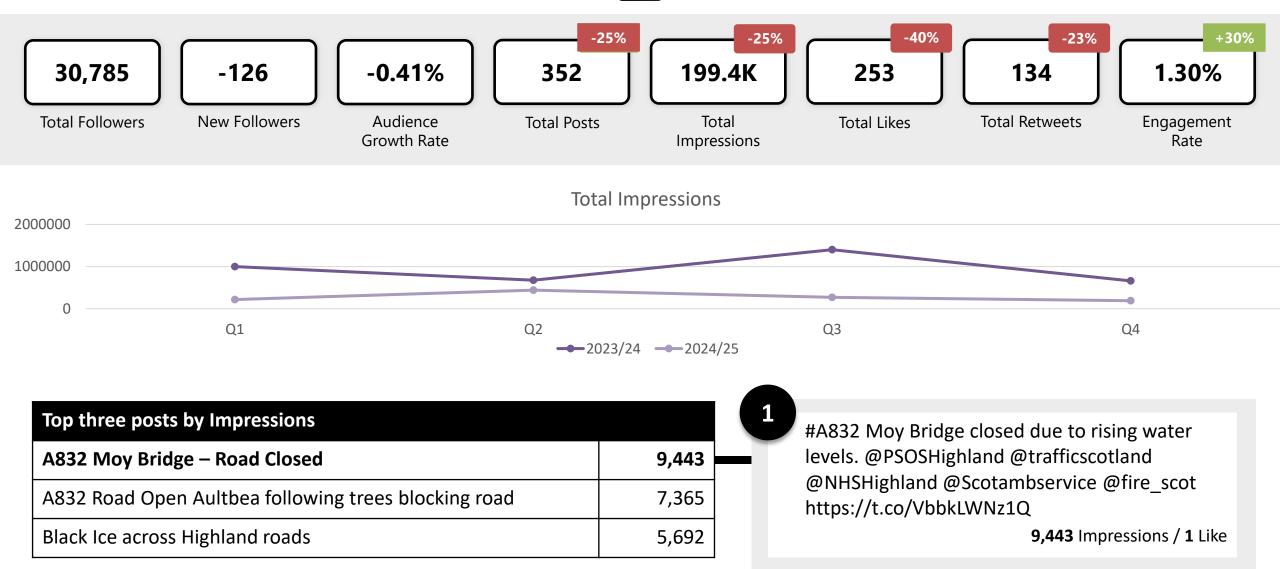


Please note: Due to recent updates from Meta, Buffer is no longer able to ingest some data for our Facebook page. Therefore, we will be sourcing reach information from the Meta Business Suite going forward.



Social Dashboard – X/Twitter

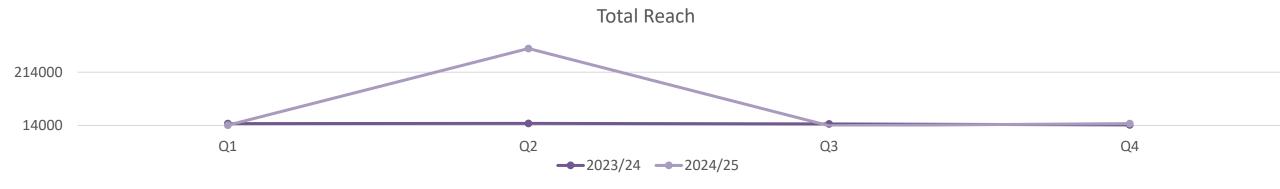




Social Dashboard - Instagram







Top three posts by Likes		
Ken Gowans thanks roads teams for working hard	109	
Latest Nessie sighting – Whin Park progress update March 25	70	
Access Rangers Winter repair work	52	



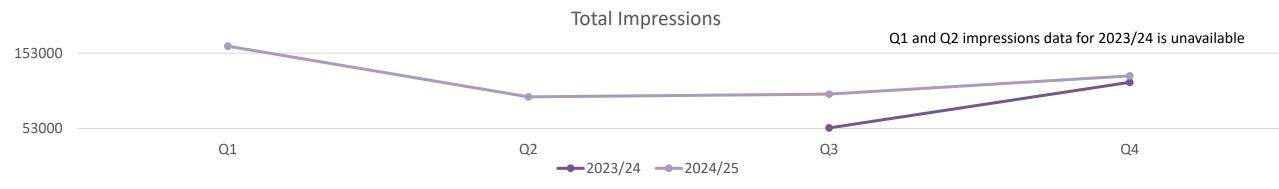
Vice Convener of the Council, Cllr Ken Gowans, has paid tribute to our roads crews who have been working hard trying to keep Highland's roads open!

1,840 Impressions / **109** Likes

Social Dashboard - LinkedIn







Top three posts by Likes	
Official opening event of Inverness Royal Academy Bike Trail	82
Acquisition of D&E Coaches	79
Inverness Castle Experience key milestones	68

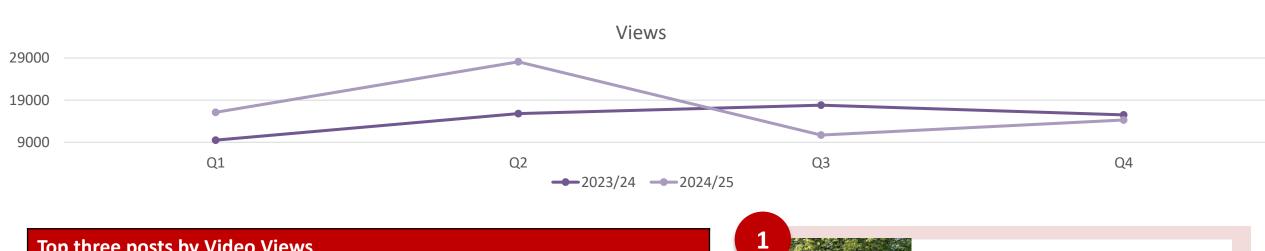
Rachael Anderson has been named the Rising Star in the clean transport and energy industry at this year's awards ceremony.

4,283 Impressions / 82 Likes

Social Dashboard - YouTube







Q2	Q3 4/25	Q4
		Live we settle a of The
1,161		Live meeting of The Highland Council Budget
975	Prìomh Oifis Headquarters	2025/26
808		1,161 views
	2023/24202 1,161	2023/24 — 2024/25 1,161 975 Priomh Oifis Headquarters



@HighlandCouncil
www.facebook.com/highlandcouncil
www.flickr.com/photos/highlandcouncil
www.instagram.com/highlandcouncil
www.youtube.com/TheHighlandCouncil

www.linkedin.com/company/highlandcouncil