

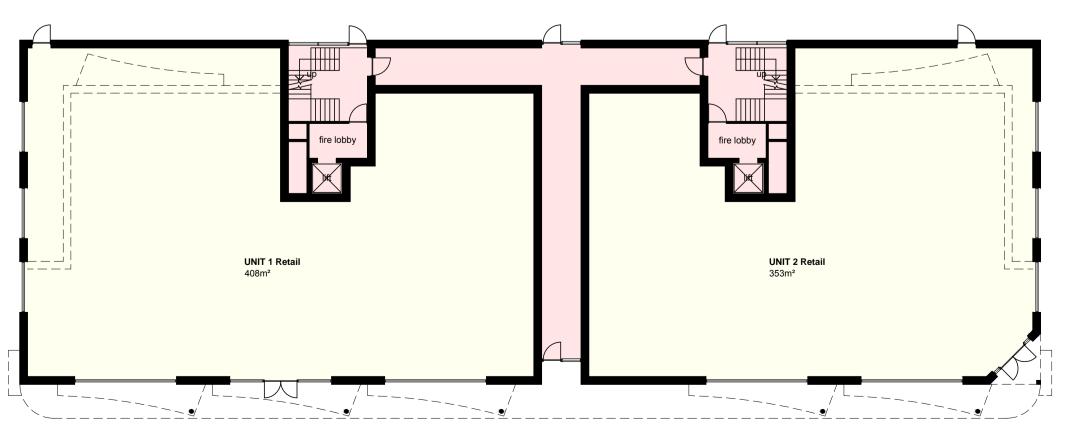
LEVEL 7 Student Accommodation - 337m² GEA - 7 Beds



LEVEL 6 Student Accommodation - 638m² GEA - 18 Beds



LEVELS 1-5 Student Accommodation - 822m² GEA - Each Floor 24 Beds



GROUND LEVEL Retail Floorspace - 976m² Gross External Area



ELEVATION FACING CAR PARK (NORTH EAST)



ELEVATION FACING NEW SQUARE (SOUTH WEST)



ROSE ST ELEVATION (NORTH WEST)



FARRALINE PARK ELEVATION (SOUTH EAST)

0	10			Millime	etres				100
1		- 1	- 1	1		1	1	- 1	- 1

Materials Key

- 1. Grey Standing Seam Metal Roofing
- Grey Metal

DO NOT SCALE, IF IN DOUBT PLEASE ASK

All setting out must be checked on site prior to commencement. Any discrepancy must be reported to G. H. JOHNSTON Building Consultants Ltd

- Grey Standing Seam Metal Cladding
 Green Standing Seam Metal Cladding
 White Render
- Ceramic Granite Anthracite Colour
- Glazing 8. Window - Nordan Pretreated Timber
- 9. Door Aluminum Ral Coated
- 10. 10. Glazed Canopy

PLANNING APLICATION

REV	ISIONS	
rev.	description	date
Α	internal gf common access to flats	feb 1

Inverness Properties Ltd

Project no

The Foundry Student Quarter Rose Street, Inverness

Drawing					
Block B1					
Floor Plans & Elevations					
Scale	Date	Drawn by			
1:200@A1	Oct 2013	PM			

2153 G.H.JOHNSTON

Dwg no

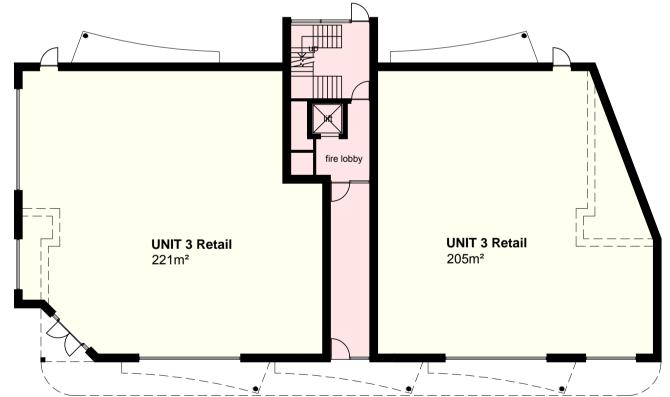
BUILDING CONSULTANTS LTD

WILLOW HOUSE STONEYFIELD BUSINESS PARK TEL (01463) 237229 FAX (01463) 243258 INVERNESS IV2 7PA Email: technical@ghjohnston.co.uk

LEVEL 6 Student Accommodation - 354m² GEA - Floor 10 Beds



LEVELS 1-5 Student Accommodation - 545m² GEA - Each Floor 15 Beds



GROUND LEVEL Retail Floorspace - 528m² Gross External Area



ELEVATION TO CAR PARK (NORTH EAST)



ELEVATION TO NEW SQUARE (NORTH WEST)





DO NOT SCALE, IF IN DOUBT PLEASE ASK All setting out must be checked on site prior to commencement. Any discrepancy must be reported to G. H. JOHNSTON Building Consultants Ltd

Materials Key

- Grey Standing Seam Metal Roofing
 Grey Metal
- Grey Standing Seam Metal Cladding
 Green Standing Seam Metal Cladding
 White Render
- 6. Ceramic Granite Anthracite Colour
- Glazing
- 8. Window Nordan Pretreated Timber 9. Door - Aluminum Ral Coated
- 10. 10. Glazed Canopy

PLANNING APPLICATION

REV	ISIONS	
rev.	description	date
Α	corridor access added ground floor	feb 14

Inverness Properties Ltd

2153

The Foundry Student Quarter Rose Street, Inverness


Block B2 Floor Plans & Elevations						
FIDUI FIAIIS & Elevations						
Scale	Date	Drawn by				
1:200@A1	Oct 13	PM				

PL120

G.H.JOHNSTON

BUILDING CONSULTANTS LTD

WILLOW HOUSE STONEYFIELD BUSINESS PARK TEL (01463) 237229 INVERNESS IV2 7PA FAX (01463) 243258 Email: technical@ghjohnston.co.uk



ELEVATION TO DEENO'S BAR (SOUTH WEST)



ELEVATION FACING NEW SQUARE (SOUTH EAST)



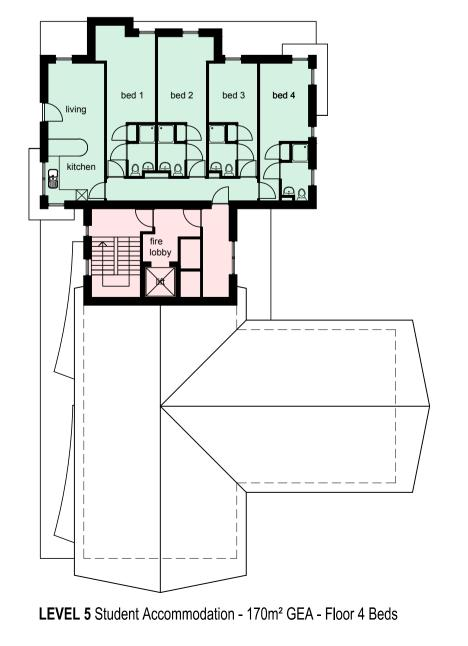


GROUND LEVEL Retail Floor - 395m² Gross External Area

UNIT 8 60m²

UNIT 5 47m²





PLANNING APPLICATION

REVI	SIONS	
rev.	description	date
Α	footprint reduced / elevations amended	Jan 14

Inverness Properties Ltd

2153

Millimetres

The Foundry Student Quarter Rose Street, Inverness

Block B3 Floor Plans & Elevations					
Scale	Date	Drawn by			
1:200@A1	Oct 2013	PM			
Project no	Dwg no	Rev			

G.H.JOHNSTON

PL130

BUILDING CONSULTANTS LTD

WILLOW HOUSE STONEYFIELD BUSINESS PARK TEL (01463) 237229 INVERNESS IV2 7PA FAX (01463) 243258 Email: technical@ghjohnston.co.uk



DO NOT SCALE, IF IN DOUBT PLEASE ASK All setting out must be checked on site prior to commencement. Any discrepancy must be reported to G. H. JOHNSTON Building Consultants Ltd



RE'	REVISIONS						
rev.	description	date					
Α	cafe removed / block B3 amended	feb 14					

Inverness Properties Ltd

The Foundry Student Quarter Rose Street, Inverness

0 10 Millimetres

Rose Street Elevation

Scale 1:200@A1	Oct 2013	Drawn by PM
Project no 2153	Dwg no PL 140	Rev A

G.H.JOHNSTON BUILDING CONSULTANTS LTD

WILLOW HOUSE STONEYFIELD BUSINESS PARK TEL (01463) 237229 INVERNESS IV2 7PA FAX (01463) 243258 Email: technical@ghjohnston.co.uk

