

PROPOSED SECTION B-B

scale bar - 1:100 0 1 2 3 4 5m

not scale from drawings. Request from Architect any dimensions is dimensions to be checked on size prior to starting work.

ASPROPOSED SECTIONB-B 989-TON-P-00- 351 Rev: --

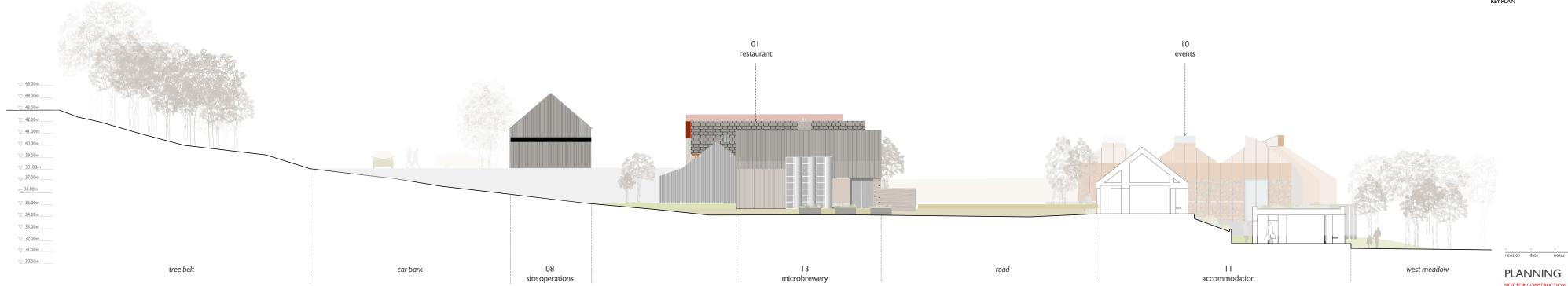
I:100 @EXTENDED AI

helen lucas ARCHITECTS

mai@hdemlucas.couk
31-35 MARCHMONT ROAD EDINBURGH EH9 1HU
c0131 478 8880
TONGUE GARAGE SITE

 Do not case monetraining: Kinquest more Architect any elementate and provides 2. All dimensions to be checked on dise prior to surring work.
 Any discrepancies to be reported to Architect.
 Drawings to be read in conjunction with structural engineer's and consultant's drawings, specifications and sub-delive.
 Location of trust in part billions are indicative only.





**PLANNING** NOT FOR CONSTRUCTION

| helen lucas ARCHITECTS

mail@helenlucas.co.uk 31-35 MARCHMONT ROAD EDINBURGH EH9 IHU t0131 478 8880

TONGUE GARAGE SITE

AS PROPOSED SECTION C-C

989-TON-P-00 353 Rev: --

I:100 @EXTENDED A I

scale bar - 1:100 0 1 2 3 4 5m

#### PROPOSED SECTION C-C





**PLANNING** 

helen lucas ARCHITECTS

t 0131 478 8880

TONGUE GARAGE SITE

AS PROPOSED SECTION D-D

989-TON-P-00- 352 Rev:--

I:100 @EXTENDED A I

scale bar - 1:100 0 1 2 3 4 5m



New structures

revision date notes

PLANNING

## helen lucas ARCHITECTS

mail@helenlucas.co.uk

31-35 MARCHMONT ROAD EDINBURGH EH9 1HU t 0131 478 8880

TONGUE GARAGE SITE 10. EVENTS SPACE

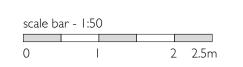
EVENTS SPACE: AS PROPOSED GROUND FLOOR PLAN +0

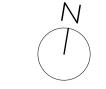
989-TON-P-10- **201** Rev: -

I:50 @ AI / I:100 @ A3

Do not scale from drawings. Request from Architect any dimensions not provided.
 All dimensions to be checked on site prior to starting work.
 Any discrepancies to be reported to Architect.
 Drawings to be read in conjunction with structural engineer's and consultant's drawings, specifications and schedules.
 Location of stud in partitions are indicative only.







New structures Demolitions

revision date notes

PLANNING

## helen lucas ARCHITECTS

mail@helenlucas.co.uk

31-35 MARCHMONT ROAD EDINBURGH EH9 1HU t 0131 478 8880

TONGUE GARAGE SITE 10. EVENTS SPACE

EVENTS SPACE: AS PROPOSED LOWER FLOOR PLAN - I

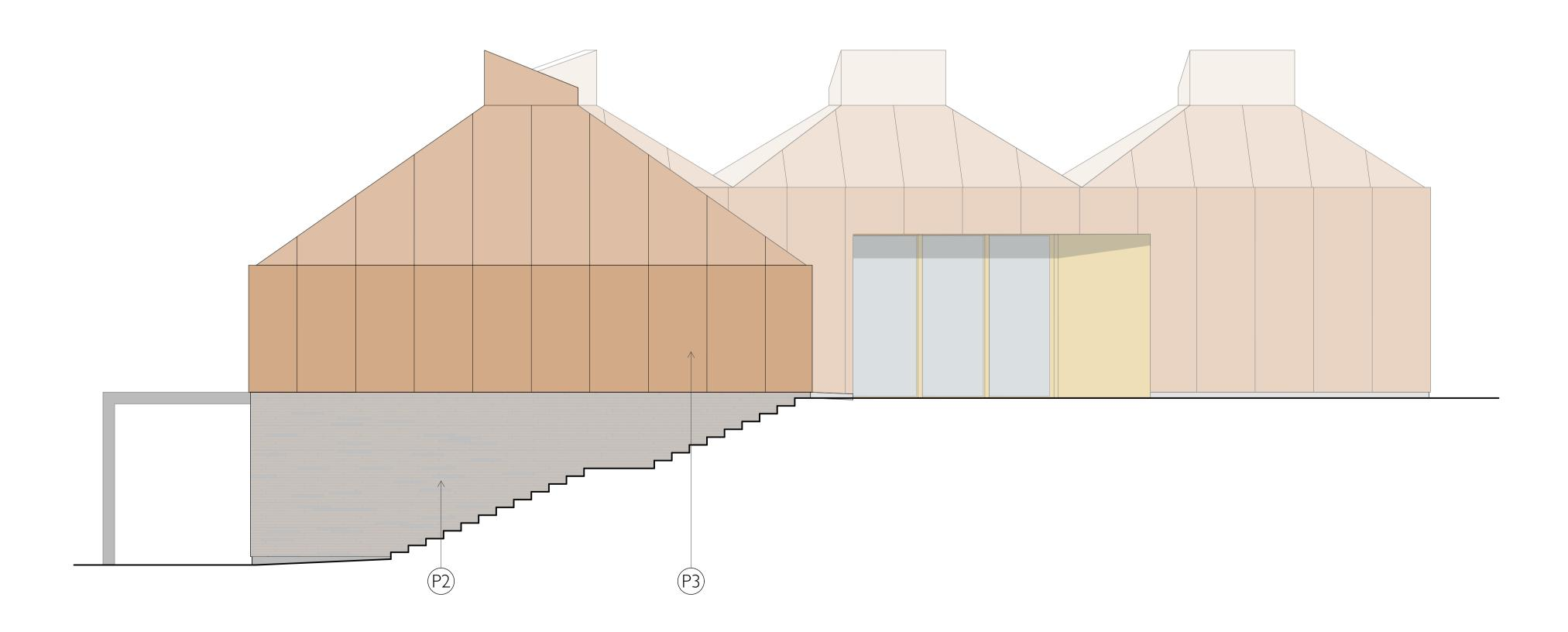
989-TON-P-10- **202** Rev: -

I:50 @ AI / I:100 @ A3

 Do not scale from drawings. Request from Architect any dimensions not provided.
 All dimensions to be checked on site prior to starting work.
 Any discrepancies to be reported to Architect. 4. Drawings to be read in conjunction with structural engineer's and consultant's drawings, specifications and schedules.5. Location of stud in partitions are indicative only.



WEST ELEVATION



SOUTH ELEVATION

scale bar - 1:50 0 l 2 2.5m

MATERIALS LEGEND

EXISTING MATERIALS



Timber Cladding Existing timber cladding removed, reconditioned and re-installed. Supplemented with new boards to match as necessary.



Brickwork

Existing re-pointed with traditional lime mortar, areas of cement mortar raked out. Repaired and replaced where necessary with new brickwork to match / re-use of existing on site as available.



Stonework
Existing stone re-pointed with traditional lime mortar to match existing. Existing cement mortar raked out



Metal Roofing Re-use of the metal profiled roofs where condition permits.





Slate roofing
Recondition existing slate roof, replace areas of broken tiles or deterioration with slate to match existing.

PROPOSED MATERIALS



Timber Cladding

Selected to compliment cladding in existing buildings







**Zinc cladding** Finish: Pre-weathered Grey



Timber-framed windows and doors





New stone tooled and sized to match existing Lime mortar beds to match existing



Rainwater goods
Grey metal to match existing / new roof coverings

revision date notes

PLANNING

NOT FOR CONSTRUCTION

## helen lucas ARCHITECTS

mail@helenlucas.co.uk

31-35 MARCHMONT ROAD EDINBURGH EH9 1HU t 0131 478 8880

TONGUE GARAGE SITE 10. EVENTS SPACE

AS PROPOSED

**ELEVATIONS - WEST & SOUTH** 

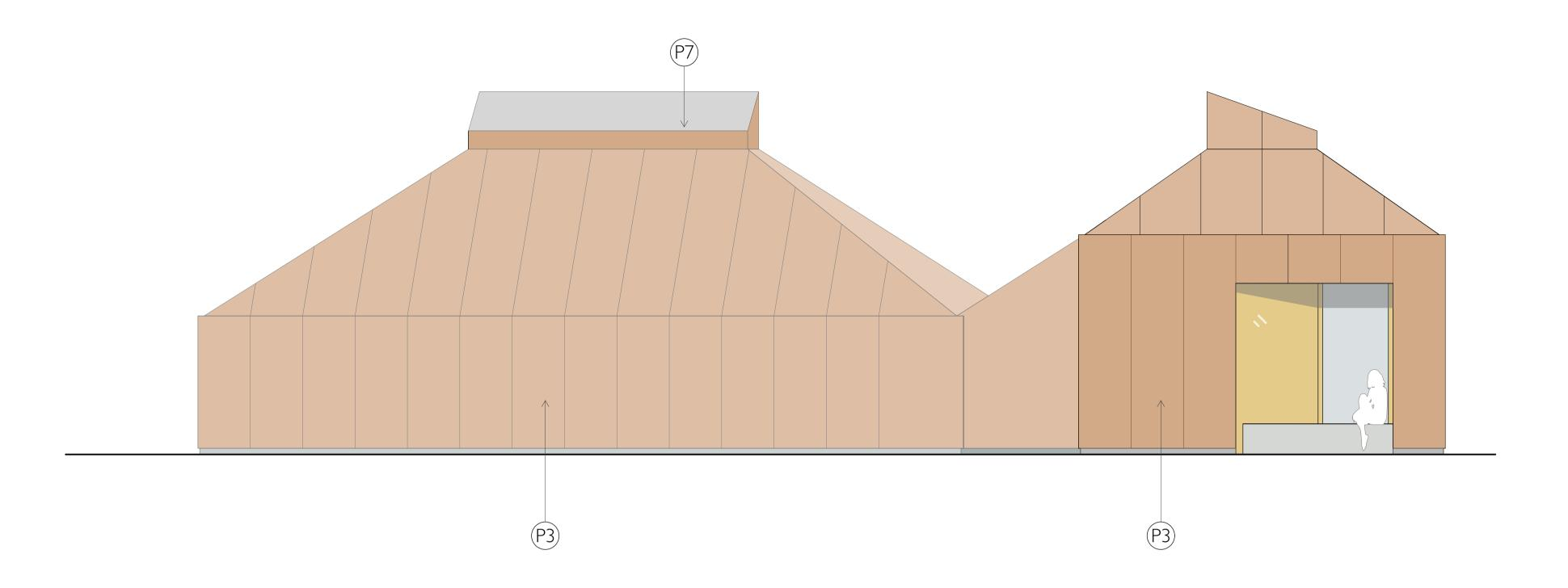
989-TON-P-10- **311** Rev: -

I:50 @ AI / I:100 @ A3

1. Do not scale from drawings. Request from Architect any dimensions not provided. 2. All dimensions to be checked on site prior to starting work. 3. Any discrepancies to be reported to Architect.

4. Drawings to be read in conjunction with structural engineer's and consultant's drawings, specifications and schedules.

5. Location of stud in partitions are indicative only.



### EAST ELEVATION



scale bar - 1:50 0 l 2 2.5m

#### MATERIALS LEGEND

EXISTING MATERIALS



Timber Cladding
Existing timber cladding removed, reconditioned and re-installed. Supplemented with new boards to match as Timber Cladding necessary.





Existing re-pointed with traditional lime mortar, areas of cement mortar raked out. Repaired and replaced where necessary with new brickwork to match / re-use of existing on site as available.



Stonework
Existing stone re-pointed with traditional lime mortar to match existing. Existing cement mortar raked out



Metal Roofing



Re-use of the metal profiled roofs where condition permits.



Slate roofing
Recondition existing slate roof, replace areas of broken tiles or deterioration with slate to match existing.

#### PROPOSED MATERIALS



Timber Cladding

Selected to compliment cladding in existing buildings





Zinc cladding Finish: Pre-weathered Grey

Cor-ten steel cladding









New stone tooled and sized to match existing Lime mortar beds to match existing



Rainwater goods
Grey metal to match existing / new roof coverings

revision date notes

PLANNING

NOT FOR CONSTRUCTION

# helen lucas ARCHITECTS

mail@helenlucas.co.uk

31-35 MARCHMONT ROAD EDINBURGH EH9 1HU t 0131 478 8880

TONGUE GARAGE SITE

10. EVENTS SPACE EVENTS SPACE: AS PROPOSED

ELEVATIONS - EAST & NORTH 989-TON-P-10- 310 Rev: -

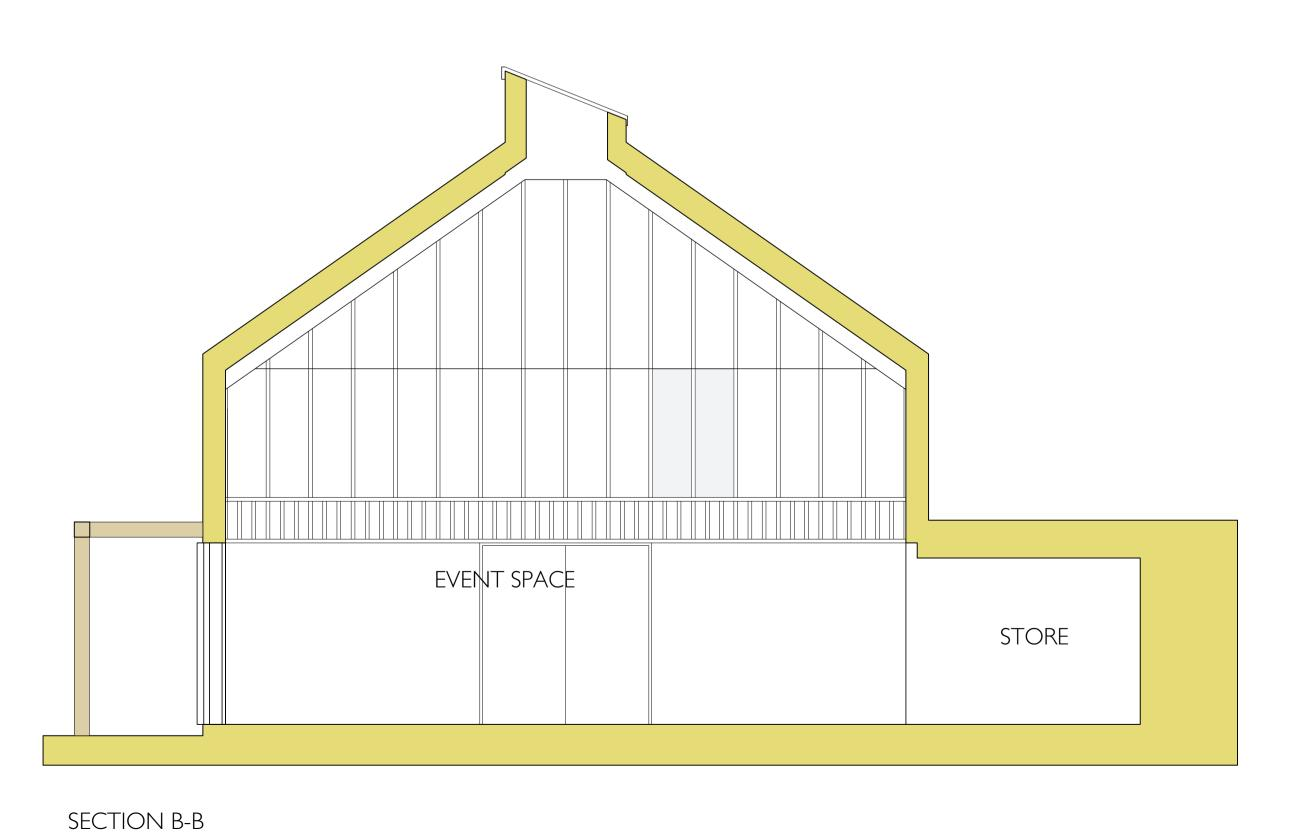
I:50 @ AI / I:100 @ A3

I. Do not scale from drawings. Request from Architect any dimensions not provided. 2. All dimensions to be checked on site prior to starting work. 3. Any discrepancies to be reported to Architect.

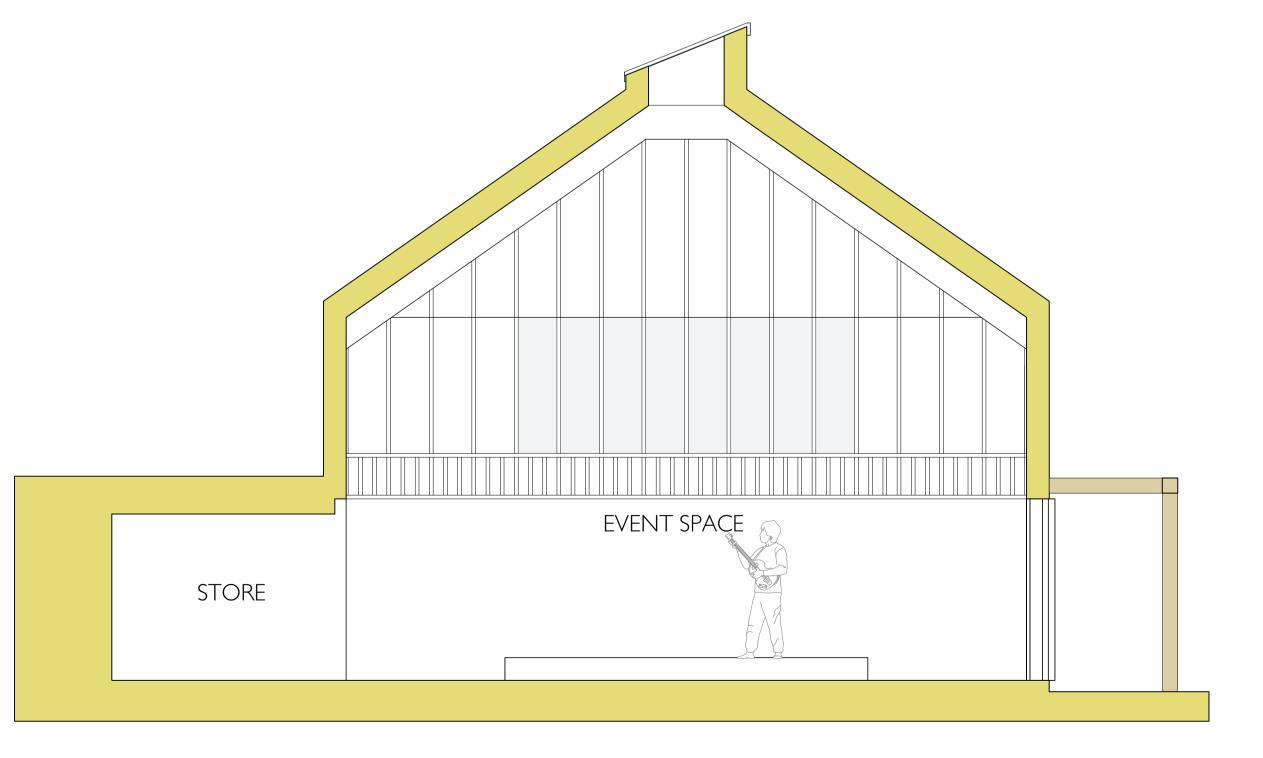
4. Drawings to be read in conjunction with structural engineer's and consultant's drawings, specifications and schedules.

5. Location of stud in partitions are indicative only.





SECTION A-A



SECTION C-C

scale bar - 1:50 0 I 2 2.5m

KEYS



revision date notes

PLANNING NOT FOR CONSTRUCTION

helen lucas ARCHITECTS

mail@helenlucas.co.uk

31-35 MARCHMONT ROAD <mark>EDINBURGH</mark> EH9 1HU t 0131 478 8880

TONGUE GARAGE SITE

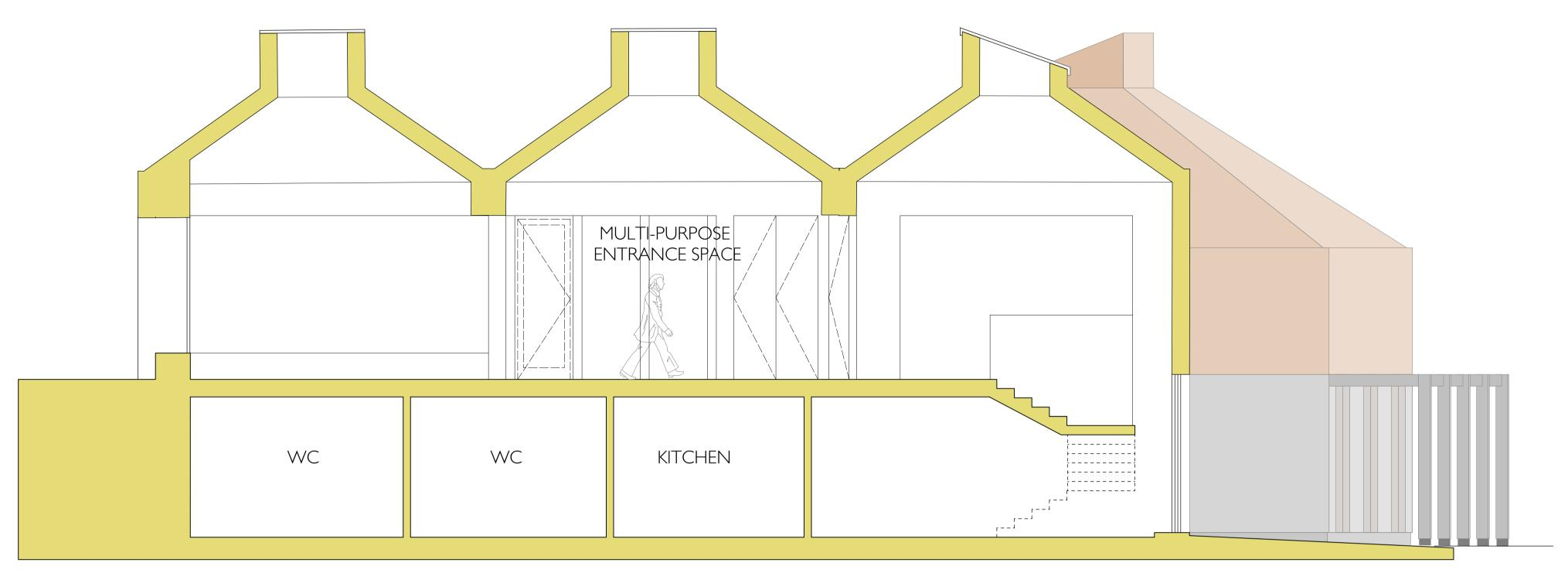
10. EVENTS SPACE

EVENTS SPACE: AS PROPOSED SECTIONS A, B & C

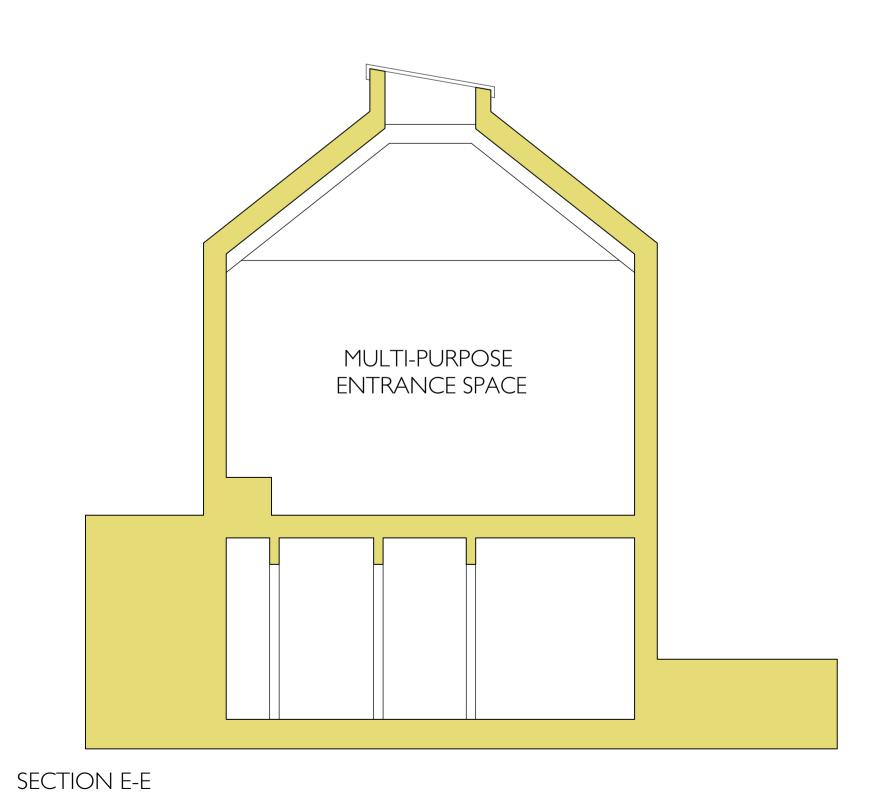
989-TON-P-10- **301** Rev: -

I:50 @ AI / I:100 @ A3

Do not scale from drawings. Request from Architect any dimensions not provided.
 All dimensions to be checked on site prior to starting work.
 Any discrepancies to be reported to Architect.
 Drawings to be read in conjunction with structural engineer's and consultant's drawings, specifications and schedules.
 Location of stud in partitions are indicative only.

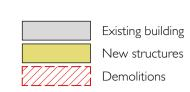


### SECTION D-D



scale bar - 1:50 0 1 2 2.5m

KE



revision date notes

PLANNING NOT FOR CONSTRUCTION

helen lucas ARCHITECTS

mail@helenlucas.co.uk

31-35 MARCHMONT ROAD <mark>EDINBURGH</mark> EH9 1HU t 0131 478 8880

TONGUE GARAGE SITE

I O. EVENTS SPACE

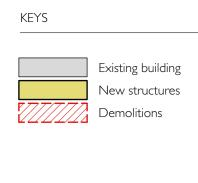
EVENTS SPACE: AS PROPOSED

989-TON-P-10- **301** Rev: -

I:50 @ AI / I:100 @ A3

SECTIONS D & E

Do not scale from drawings. Request from Architect any dimensions not provided.
 All dimensions to be checked on site prior to starting work.
 Any discrepancies to be reported to Architect.
 Drawings to be read in conjunction with structural engineer's and consultant's drawings, specifications and schedules.
 Location of stud in partitions are indicative only.





revision date note

# PLANNING NOT FOR CONSTRUCTION

### NOT FOR CONSTRUCTION

# helen lucas ARCHITECTS

mail@helenlucas.co.uk

31-35 MARCHMONT ROAD EDINBURGH EH9 1HU t 0131 478 8880

TONGUE GARAGE SITE

II. ACCOMMODATION

AS PROPOSED

FLOOR PLANS

989-TON-P-1 | **201** Rev: --

1:50 @ A I

Do not scale from drawings. Request from Architect any dimensions not provided.
 All dimensions to be checked on site prior to starting work.
 Any discrepancies to be reported to Architect.
 Drawings to be read in conjunction with structural engineer's and consultant's drawings, specifications and schedules.
 Location of stud in partitions are indicative only.

© Helen Lucas Architects Ltd. | Company No. SC522478



989-TON-P-11-302 Rev:--

helen lucas

**ARCHITECTS** 

I:50 @AI

- Do not scale from drawings. Request from Architect any dimensions not provided.
   All dimensions to be checked on site prior to star ting work.
   Any discrepancies to be repor ted to Architect.
   Drawings to be read in conjunction with structural engineer's and consultant's drawings, specifications and schedules.
   Location of stud in par titions are indicative only.

Existing building New structures

Brickwork

Cor-ten steel cladding

Timber-framed windows and doors

Metal-framed windows and doors

Stone
New stone tooled and sized to match existing Lime mortar beds to match existing

Metal Roofing

Re-use of the metal profiled roofs where condition permits.