

Six Monthly Performance Report

1 April 2021 - 30 September 2021





DISCLAIMER

The figures included in this report are provisional and subject to change as a result of quality assurance and review. The statistics quoted are internal management information published in the interests of transparency and openness. The Scottish Government publishes official statistics each year which allow for comparisons to be made over longer periods of time.

ī

Contents

I.	Introduction	3
2.	Key Performance Indicators (KPI)	
	All accidental dwelling fires	6
	All fatal accidental dwelling fire casualties	8
	 Non-fatal accidental dwelling fire casualties 	9
	All deliberate fires	10
	 Special Services – RTCs 	П
	 False Alarms – Unwanted Fire Alarm Signals (UFAS) 	12
	 Non-Domestic Fire Safety – Fire Safety Enforcement (FSE) activity 	13
	 Domestic Fire Safety Activities – Home Fire Safety Visits (HFSV) 	14
	Proportion of Station Hours Available for Emergency Response	15
	Injury Accidents (RIDDOR)	16
	Station Availability and Staff Levels	17
	Operational Activity by Ward Areas	20
3.	Glossary of Terms	21
Арі	pendix A – Seasonal Community Safety Calendar 2021	22

*The KPIs above are extracted from the suite of KPIs contained within the Fire and Rescue Framework for Scotland 2013, Annex A https://www.gov.scot/Publications/2013/03/5509/7.

The KPIs also reflect the main priority areas for the Scottish Fire and Rescue Service (SFRS) in Highland area. These were identified during Ward consultations sessions on the Local Fire and Rescue Plan for Highland 2017 as;

- Reducing accidental dwelling house fires and the resultant fatalities and casualties
- Reducing deliberate fires
- Reducing road traffic collisions
- Reducing the number of attendance to unwanted fire alarm signals (false alarms)

Supplementary statistics are also provided referencing the following:

- RDS staff availability and establishment figures by station
- Operational incident statistics by type for each Ward area of Highland

Note that new KPIs are being developed for SFRS as outlined in the Fire and Rescue Framework for Scotland 2016, Annex https://www.gov.scot/Publications/2016/09/8011/331969. A new Performance Management Framework is being developed by SFRS to support monitoring and scrutiny arrangements. Similarly, a new SFRS Strategic Plan 2019-22 was published in October 2019 following extensive consultation.

Therefore, reporting for forthcoming years will reflect these changes to ensure Elected Members and our communities in Highland receive improved performance measures that are related to these developments in local and national community planning and performance reporting.

I. Introduction

This performance report provides information on our prevention, protection and operational emergency response activities within Highland over the six month period I April 2021 – 30 September 2021. It should be noted that the global Covid-19 pandemic and associated control measures have influenced behaviours, actions, and activities of private businesses and the general public. Consequently, there is expected deviation from 'usual' or 'expected' annual trends and this will be reflected within and through the performance reported upon.

The Scottish Government provides an overarching vision for public services. This vision is supported by II National Outcomes which demonstrate commitment to creating a more successful country, with opportunities for all of Scotland to flourish, through increasing sustainable growth. The SFRS can make a significant contribution to improving these outcomes in Highland area by contributing to the Community Planning arrangements across the area.

The national priorities for the SFRS are set out in the Fire and Rescue Framework for Scotland. The SFRS Strategic Plan 2019-2022 outlines how the SFRS will deliver against these priorities and the outcomes against which this delivery can be measured.

The priorities contained within the SFRS Local Fire and Rescue Plan for Highland 2021-2024 reflects the Highland Community Planning Partnership Strategic Assessment and Priorities and the Highland Community Planning Partnership, Highland Outcome Improvement Plan (HOIP) 2017-27. The HOIP includes a range of key themes focused on delivering improved outcomes for the communities of Highland. The key themes which this plan contributes to are:

- I. Poverty Reduction More people in Highland will live a life free from the experience of poverty
- 2. Community Participation & Dialogue People in Highland will be more involved in decisions that affect their lives
- 3. Infrastructure Fewer people in Highland experience transport or digital connectivity as a barrier to accessing opportunities
- 4. Community Safety & Resilience People in Highland will benefit from living in stronger, safer and more resilient communities
- 5. Mental Health & Wellbeing People in Highland will benefit from good mental health & wellbeing

The aims of the local Fire and Rescue Service in Highland are to reduce deaths, injuries and damage to property from fires and other emergency incidents. We aim to achieve this by working in partnership, being pro-active and targeting our prevention and protection activities to where they are most required, based on evidence.

Within the Local Fire and Rescue Plan for Highland 2021-2024, the following 7 priorities for the local Fire and Rescue Service were identified;

Priority I. Domestic Fire Safety

Priority 2. Unintentional Harm

Priority 3. Non-Fire Emergencies

Priority 4. Deliberate Fire Setting

Priority 5. Non-Domestic Fire Safety

Priority 6. Unwanted Fire Alarm Signals

Priority 7. Operational Resilience and Preparedness

2. Key Performance Indicators (KPIs)

PERFORMANCE SUMMARY

We measure how well we are meeting our priorities using 6 key indicators, depicted below

			RAG rating			
Key performance indicator	2017/18	2018/19	2019/20	2020/21	2021/22	Year End
All accidental dwelling fires	71	63	54	53	71	•
All fatal accidental dwelling fire casualties	1	0	0	0	3	•
Non-fatal accidental dwelling fire casualties	15	15	2	7	3	0
All deliberate fires	98	116	107	131	138	
Special Services – RTCs	112	95	116	55	76	•
False Alarms – UFAS	608	659	638	543	654	\rightarrow

	RAG rating - KEY	
•	RED DIAMOND	10% higher than the previous period, or local target not achieved
	AMBER TRIANGLE	Up to 9% higher than the previous period, or local target no achieved
0	GREEN CIRCLE	Equal to or improved upon the previous year or local target achieved

Note

The number of accidental dwelling fires has increased by 34% when compared to the same period in the previous year. The reasons for the reversal in the long term trend are difficult to identify, and may be affected by changes in behaviour and activity throughout the pandemic,

This unwelcome increase has sadly resulted in 3 fire fatalities in Highland within the six month reporting period of I April 2021 to 30 September 2021.

During the reporting period the number of non-fatal dwelling fire casualties has reduced significantly in comparison to the previous year. This continues the longer term reduction trend over the last five years, resulting in the second lowest number within this extended reporting period.

We will continue to adopt a proactive approach and work with partner agencies to identify and support those members of our communities who are most at risk and in need of our help, and throughout the Covid-19 pandemic we have developed new ways to safely engage whilst still maintaining physical visits to those at highest risk. Multi-agency case conferences are carried out after each fatal fire to identify key lessons and focus our prevention activities where needed.

There was an increase in the overall number of deliberate fires (138) in comparison to the previous four years. The Deliberate fires indicator includes Anti-Social Behaviour fires, but it should be noted that this also includes wildfires. The majority of the reported numbers of deliberate fires in Highland are generally wildfires, primarily due to seasonal weather trends however behavioural changes in tourism upon lockdown easing have resulted in an increase in 'dirty camping' and use of campfires in areas and in numbers not previously experienced nationally. 2020-21 figures are higher than the five year average (118). Liaison with local land owners and attendance at Scottish Wildfire Forum has been undertaken, along with a review of national emergency response arrangements to assist procedures, promote understanding and build local working arrangements in order to reduce wildfires. Additionally national media campaigns and local engagement have been carried out extensively in conjunction with partners to advise of the dangers and to encourage responsible behaviour.

The number of Road Traffic Collisions (RTCs) attended by SFRS in Highland during the reporting period are the second lowest across the 5 year period. This is welcome given the increase in tourism travel witnessed across Highland on easing of lockdown restrictions. The overall figure can be further broken down to sadly indicate a total of 3 fatalities (an increase of 33% over the same period of the previous year), while the number of people seriously injured (19) has doubled in comparison with the previous year (8).

Unwanted Fire Alarm Signals (UFAS) has increased 20.5% to 654, in comparison to last year's figure of 543 during this reporting year and remains a challenge for the Service with a generally increasing trend over the extended reporting period. We are continuing to develop local initiatives whilst also sharing good practices from other areas and implementing national policy and guidance in an attempt to reduce the impact from UFAS on our service delivery.

Reduction of 'All accidental dwelling fires'

The table overleaf represents the number of accidental dwelling fires that occurred in Highland area. Trend lines also identify the number of incidents over the reporting 5 year period, both for the Highland area and for Ward areas.

The first six months of the year figures confirm that we have had a total of 71 accidental dwelling fires. Of the 71 fires, the most common source of ignition is cooking appliances 45% (32). The most common room for a fire to start is the kitchen at 56% (40) of incidents with the most common item being first ignited recorded as food at 28% (20) of incidents.

In terms of area affected, 40% (29) of the fires resulted in no damage and a further 35% (25) had damage confined to an area of less than 5 square metres. The data on actual damage indicates that 24% of incidents had no damage at all, 49% had damage confided to the item first ignited, 11% had damage confined to the room of origin, 4% had damage confined to the floor of origin, 3% had damage affecting 2 floors, 3% with damage to the roof only and 6% with damage to the whole building.

In relation to firefighting activity, 61% (43) of the incidents required no SFRS intervention with 13% (9) just requiring the removal from a heat source or isolation of the fuel supply. A total of 31% (22) of the incidents required the application of water from a firefighting hose connected to a fire engine. Overall this indicates that most of the fires were small in scale and extinguished in the early stages of the fires' development. There are a number of factors related to this, one being the continued partnership prevention work undertaken in the Highlands including the increased ownership of smoke detectors.

Throughout this period of the Covid-19 pandemic we have continued to work closely with partner agencies and communities to reduce the number of accidental dwelling house fires through the delivery of targeted home fire safety visits, and the installation of free smoke detectors to those at highest risk. The personal contact and restrictions on routinely entering premises through the pandemic have limited the overall number of physical HFSV's undertaken however SFRS continued to develop and implement support measures. Supporting the targeted delivery, partner agencies routinely share data to assist with identifying residents that would benefit from this free service, aiming to reduce the risk of fire and harm to householders and their property.

As well as linking with partners, SFRS staff are engaging with communities across Highland and actively encouraging members of the community to follow the advice in SFRS media campaigns, to engage with our online facilities such as our fire safety questionnaire, to engage with our 'Make the Call' campaign, and to request a free home fire safety visit for those at highest risk by calling 0800 0731 999, by texting 'FIRE' to 80800 or by visiting www.firescotland.gov.uk

From the figures presented, it can be seen that the highest risk of fire in the home exists within the kitchen and is related to cooking activities. This is very much in line with national trends. Firefighters and Community Safety Engagement (CSE) staff from the Scottish Fire and Rescue Service are aware of this and ensure that when visiting homes of those at highest risk across all our communities, or providing advice remotely during the pandemic, that the necessary advice is provided to continually seek to improve the lives of everyone and reduce related risks.

All accidental dwelling fires	2017/18	2018/19	2019/20	2020/21	2021/22	Sparklines
Highland	71	63	54	53	71	$\Big)$
North, West and Central Sutherland	2	1	2	2	1	
Thurso and Northwest Caithness	2	2	4	4	4	
Wick and East Caithness	3	4	2	1	3	\langle
East Sutherland and Edderton	5	3	1	3	1	\\\\\\\\\\\\\\\\\\\\\\\\\\\\\\\\\\\\\\
Wester Ross, Strathpeffer and Lochalsh	3	4	6	5	8	
Cromarty Firth	3	5	3	2	2	$\overline{}$
Tain and Easter Ross	2	4	0	1	1	$\overline{}$
Dingwall and Seaforth	4	0	2	2	2	\ <u></u>
Black Isle	3	1	1	2	2	
Eilean a'Cheo	4	1	3	0	4	\searrow
Caol and Mallaig	2	4	2	1	3	\langle
Aird and Loch Ness	3	4	3	1	8	\langle
Inverness West	1	4	2	2	1	<u>\</u>
Inverness Central	9	9	6	9	10	
Inverness Ness-side	1	1	2	3	2	
Inverness Millburn	3	5	4	3	3	/
Culloden and Ardersier	1	2	3	2	3	\sim
Nairn and Cawdor	5	3	2	2	5	$\Big)$
Inverness South	4	1	1	0	2	\setminus
Badenoch and Strathspey	3	1	4	2	3	√
Fort William and Ardnamurchan	8	4	1	6	3	\ \

Reduction of 'All fatal accidental dwelling fire casualties'

The table below identifies the number of dwelling fires that have resulted in fire related fatalities over the 5 year reporting period.

A key element to delivering against our commitment to protecting our communities, particularly those most at risk and in need of our help, is the sharing of timely and accurate risk information between partner agencies.

It is very sad to report that during the reporting period there have been 3 fire fatalities, the highest number across the 5 year period. Fatal fires not only have a devastating impact on the family involved but also on the wider community and society as a whole where the appalling consequences of house fires is evident to all.

The Scottish Fire and Rescue Service is totally committed to not only reducing the number of fatal casualties as a result of dwelling house fires but also to eliminating them. This cannot be done in isolation and the service will continue to work in partnership with other agencies and communities to identify those most at risk, to deliver free home fire safety visits to those at highest risk, and to offer appropriate fire prevention and home safety advice to all communities across the Highland area.

All Fatal Accidental Dwelling Fire Casualties	2017/18	2018/19	2019/20	2020/21	2021/22	Sparklines
Highland	1	0	0	0	3	
North, West and Central Sutherland	0	0	0	0	0	
Thurso and Northwest Caithness	0	0	0	0	0	
Wick and East Caithness	0	0	0	0	0	
East Sutherland and Edderton	0	0	0	0	0	
Wester Ross, Strathpeffer and Lochalsh	0	0	0	0	0	
Cromarty Firth	0	0	0	0	0	
Tain and Easter Ross	0	0	0	0	0	
Dingwall and Seaforth	0	0	0	0	0	
Black Isle	0	0	0	0	0	
Eilean a'Cheo	0	0	0	0	0	
Caol and Mallaig	0	0	0	0	0	
Aird and Loch Ness	0	0	0	0	1	/
Inverness West	0	0	0	0	0	
Inverness Central	1	0	0	0	1	
Inverness Ness-side	0	0	0	0	0	
Inverness Millburn	0	0	0	0	0	
Culloden and Ardersier	0	0	0	0	0	
Nairn and Cawdor	0	0	0	0	1	/
Inverness South	0	0	0	0	0	
Badenoch and Strathspey	0	0	0	0	0	
Fort William and Ardnamurchan	0	0	0	0	0	

Reduction of 'Non-fatal accidental dwelling fire casualties'

The table below identifies the number of dwelling fires that have resulted in fire related casualties over the 5 year reporting period. The Service recognises that a reduction in the number of dwelling house fires will subsequently have the greatest impact on the number of fire related casualties and fatalities. We are committed to reducing this figure and therefore reducing the impact on the community.

As previously stated, we will continue to work closely with partner agencies to identify those households that would benefit most from the delivery of a home fire safety visit and/or other prevention activities. We are reporting by far the second lowest figure for non-fatal accidental dwelling fire casualties over the past five years which is very welcome and testimony to close working relationships and partnership activities in the Highlands, national media campaigns, and adopting alternative methods of remote contact engagement throughout the pandemic. It should be noted however that Covid-19 restrictions may have resulted in changes in behaviours and actions with more people being at home throughout the pandemic. As Covid-19 restrictions ease our partnership approach will be revisited and reviewed with a longer term view to further strengthen partnership approaches through options such as co-location and shared working arrangements.

In terms of casualty information, of the 3 reported casualties, there were 1 female and 2 males. The table below provides a more detailed age breakdown.

30-39	40-49	50-59
I	I	I

Two of the casualties required to be rescued. Of the 3 casualties, one was hospitalised with apparent slight injuries and two receiving first aid at the scene of the fire.

Non-fatal Accidental Dwelling Fire Casualties (excl p/c's)	2017/18	2018/19	2019/20	2020/21	2021/22	Sparklines
Highland	15	15	2	7	3	$\overline{}$
North, West and Central Sutherland	0	0	0	0	0	
Thurso and Northwest Caithness	0	0	0	0	0	
Wick and East Caithness	1	0	0	0	0	
East Sutherland and Edderton	1	0	0	0	0	
Wester Ross, Strathpeffer and Lochalsh	0	2	0	0	0	\wedge
Cromarty Firth	1	4	0	0	0	\wedge
Tain and Easter Ross	0	1	0	0	0	\wedge
Dingwall and Seaforth	0	0	0	0	0	
Black Isle	0	0	0	0	0	
Eilean a'Cheo	1	0	0	0	0	
Caol and Mallaig	0	0	0	0	0	
Aird and Loch Ness	0	2	0	0	0	\wedge
Inverness West	0	1	0	2	0	$\wedge \wedge$
Inverness Central	2	2	1	3	2	~~^
Inverness Ness-side	4	0	0	0	1	
Inverness Millburn	0	0	0	0	0	
Culloden and Ardersier	0	2	1	1	0	<u></u>
Nairn and Cawdor	2	0	0	1	0	\
Inverness South	2	0	0	0	0	
Badenoch and Strathspey	0	0	0	0	0	
Fort William and Ardnamurchan	1	1	0	0	0	

Reduction of 'All Deliberate Fires'

Deliberate fires include those as a result of fire related antisocial behaviour (ASB) and wildfires. Analysis of the overall incidents and the periods in which they occur has traditionally identified seasonal variations e.g. muirburning season and school holiday periods, although Covid-19 pandemic restrictions have particularly impacted upon school terms.

The Service has introduced a number of fire reduction strategies and thematic action plans, as indicated in the Seasonal Community Safer Calendar 2021 in Appendix A, targeting these types of incidents. Direct engagement with school pupils has been impacted by restrictions associated with Covid-19.

The Service continues to work with partner agencies to reduce these incidents overall. Traditional engagement methods such as the promotion of fire reduction through the Safe Highlander Programme and the Fireskills Employability award where early intervention with partner agencies ensures that actions are promptly taken right at the point of reporting, have been substantially affected by the Covid-19 pandemic throughout the reporting period. We continue to promote best practice and partnership working through the Scottish Wildfire Forum (SWF) and targeting key groups ahead of known peak wildfire and muirburning periods, as well as through national media campaigns and local communications and engagement.

There has been a very slight increase in the number of deliberate fires during the period 1 April to 30 September 2021 (138) in comparison to the same period of the previous year (131). When viewed over 5 years there is an increasing trend, which can be associated with warmer and drier weather resulting in an extended wildfire season. It is widely acknowledged that there have been behavioural changes in tourism upon lockdown easing, which has seen an increase in 'dirty camping' and the use of campfires in areas and numbers not previously experienced nationally.

Of the 138 fires, 72% (99) of them have involved scrub land, bushes, grass or crops, and loose refuse (including garden).

Activity was at its peak in June and July, with the highest levels of activity on Thursdays, Fridays, and Saturdays, and peak times between 19:00hrs to 21:00hrs

All Deliberate Fires	2017/18	2018/19	2019/20	2020/21	2021/22	Sparklines
Highland	98	116	107	131	138	~
North, West and Central Sutherland	1	2	3	3	1	
Thurso and Northwest Caithness	1	1	0	1	8	$\left. \right\rangle$
Wick and East Caithness	2	1	3	5	12)
East Sutherland and Edderton	0	3	0	15	2	\langle
Wester Ross, Strathpeffer and Lochalsh	4	5	6	8	11	/
Cromarty Firth	19	19	14	17	10	{
Tain and Easter Ross	3	1	2	1	2	\langle
Dingwall and Seaforth	10	9	14	8	13	\langle
Black Isle	1	9	1	6	4	\sim
Eilean a'Cheo	1	1	4	2	3	\langle
Caol and Mallaig	2	0	1	3	1	\langle
Aird and Loch Ness	7	11	6	12	11	>
Inverness West	8	6	8	3	13	\langle
Inverness Central	9	3	15	5	7	>
Inverness Ness-side	4	5	1	0	2	\langle
Inverness Millburn	6	3	1	5	7	\langle
Culloden and Ardersier	5	10	10	6	8	$\overline{}$
Nairn and Cawdor	9	15	8	5	3	$\overline{}$
Inverness South	5	6	6	9	10	
Badenoch and Strathspey	0	4	1	15	9	~
Fort William and Ardnamurchan	1	2	3	2	1	

Reduction of 'Special Service - RTCs'

Special Service incidents involves an operational response to a range of emergency activities including life critical road traffic collisions (RTCs), flooding events, industrial accidents and in support of other emergency service colleagues at larger multi-agency non-fire related events.

The most common type of special service is as a result of a RTC involving, in most cases, a response from all three emergency services. We continue to work in partnership with other emergency response colleagues and partner agencies to reduce these incidents in the communities of the Highlands, however the Covid-19 pandemic has impacted upon our traditional partnership delivery methods.

When Covid-19 restrictions ease the potential for 'in person' Road safety partnership activities will return such as e.g. Driving Ambition and Safe Highlander, all of which have a focused message of road safety, targeting key groups in the reduction of road related incidents as identified in Scotland's Road Safety Framework to 2020 http://www.scotland.gov.uk/Resource/Doc/286643/0087268.pdf. We embraced the use of Virtual Reality (VR) Road Safety Engagement as this allows us to engage more effectively with pre and young drivers and we will continue to do so when easing of Covid-19 restrictions allow.

The figures for RTCs attended have increased 38% when compared to same period last year with a total of 76 incidents recorded. It should be noted that the figures presented relate only to the incidents where an SFRS resource has been mobilised and does not represent the overall total figure for RTCs within the Highland area. The figures presented relate more to SFRS activity and attendance at RTCs as opposed to outcomes. It should be noted that as lockdown restrictions eased as increase in tourism related travel has been apparent across Highland, which has likely contributed to the rise in RTC's attended.

The table below provides a breakdown of the actions by SFRS personnel:

Make Scene Safe	Make Vehicle(s) Safe	Release/Extri cate Persons	Standby No Action	Medical Assistance	Wash Road	Other	Advice Only
21	13	24	7	5	I	3	2

Of the 76 incidents recorded, 70% involved a single private motor car and 11% involving two or more vehicles.

Special Services - RTCs	2017/18	2018/19	2019/20	2020/21	2021/22	Sparklines
Highland	112	95	116	55	76	>
North, West and Central Sutherland	3	2	3	2	1	\langle
Thurso and Northwest Caithness	1	2	2	2	3	$\Big $
Wick and East Caithness	3	1	4	4	5	\rangle
East Sutherland and Edderton	4	4	6	0	4	\langle
Wester Ross, Strathpeffer and Lochalsh	8	10	4	3	5	\langle
Cromarty Firth	5	6	8	1	4	\
Tain and Easter Ross	1	4	8	1	4	\langle
Dingwall and Seaforth	1	2	4	2	1	\langle
Black Isle	6	7	10	1	2	\
Eilean a'Cheo	7	8	7	3	4	<i>\</i>
Caol and Mallaig	15	6	10	4	4	\langle
Aird and Loch Ness	15	7	10	5	9	\langle
Inverness West	1	2	3	0	1	\
Inverness Central	1	2	0	0	0	\langle
Inverness Ness-side	0	0	0	3	0	
Inverness Millburn	3	1	1	1	2	
Culloden and Ardersier	3	2	3	3	3	
Nairn and Cawdor	3	6	2	3	2	^
Inverness South	4	5	2	1	5	\langle
Badenoch and Strathspey	14	7	15	8	10	\
Fort William and Ardnamurchan	14	11	14	8	7	~

Reduction of 'False Alarms - UFAS'

The Service responds to a number of false alarms over the reporting year, a number of which are unwanted fire alarm signals (UFAS). In addressing the number of UFAS incidents across Scotland, SFRS introduced a UFAS Policy and Procedure on I December 2014. The key aim of this is the implementation of a standard management model to reduce the number of unwanted alarm signals across all areas of Scotland, which will be achieved through working more closely with responsible 'duty holders' post UFAS incidents to review, and where appropriate, improve management arrangements within premises and effectively managing an appropriate response to repeat UFAS calls from known premises.

This reporting period has seen a 20.5% rise in UFAS, the easing of restrictions and increased tourism and travel have contributed to this.. During the period I April to 30 September 2021 there have been 654 UFAS incidents. Hospitals have seen the greatest number of UFAS incidents followed by Hotels/Motels and then nursing or care homes. The most common cause of alarm activation is accidentally/carelessly set off smoke alarm system, followed by faulty smoke alarms, and then burnt toast or cooking fumes.

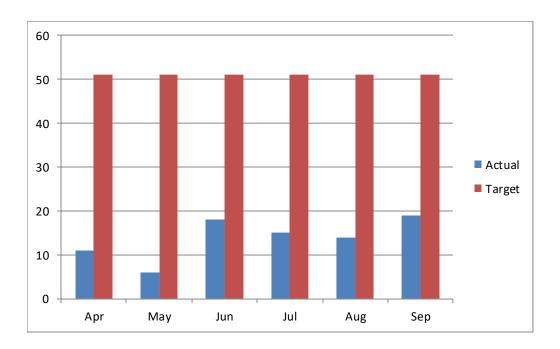
Locally based managers across the Highland area routinely monitor the UFAS activity within their respective areas and will where necessary engage with the duty holders at the offending premises. This is in addition to the advice and guidance provided by the operational fire crews every time they attend at a UFAS incident. In addition to the informal engagement, where necessary Fire Safety Enforcement Officers can engage with duty holders to consider individual premises and ensure compliance with the fire safety requirements of the Fire Scotland Act 2005.

SFRS has been sharing good practices being utilised in other parts of Scotland and introduced a UFAS Pre-Determined Attendance Reduction initiative which has seen an individual risk assessment carried out on appropriate premises, the outcome of which may result in the number and type of fire engines sent to any fire alarm incident at that premises being reduced, unless a confirmed fire is reported. This was introduced to the Highland Area several years ago and combined with a partnership working approach with NHS Highland at Raigmore Hospital, activities are being undertaken to continually challenge UFAS and its impacts upon staff, patients and responding SFRS resources.

False Alarms - UFAs	2017/18	2018/19	2019/20	2020/21	2021/22	Sparklines
Highland	608	659	638	543	654	\langle
North, West and Central Sutherland	7	6	10	13	14	\
Thurso and Northwest Caithness	19	13	23	16	22	>>
Wick and East Caithness	31	14	18	17	21	\
East Sutherland and Edderton	29	37	30	35	21	\langle
Wester Ross, Strathpeffer and Lochalsh	17	15	32	21	24	\langle
Cromarty Firth	23	30	30	29	36	$\Big\}$
Tain and Easter Ross	13	13	15	9	5	{
Dingwall and Seaforth	31	32	11	20	22	\rangle
Black Isle	5	8	2	9	8	>
Eilean a'Cheo	33	39	28	19	22	\langle
Caol and Mallaig	16	9	10	11	21	$\bigg)$
Aird and Loch Ness	11	14	16	26	20	\langle
Inverness West	51	64	47	39	65	\langle
Inverness Central	62	68	61	47	53	\langle
Inverness Ness-side	28	21	17	19	28	$\Big)$
Inverness Millburn	87	76	90	76	90	>
Culloden and Ardersier	15	15	8	18	19	\rangle
Nairn and Cawdor	24	32	25	20	33	\sim
Inverness South	39	50	59	38	52	/
Badenoch and Strathspey	40	50	52	37	34	
Fort William and Ardnamurchan	27	53	54	24	44	

Non-Domestic Fire Safety

MONTHLY	Apr	May	Jun	Jul	Aug	Sep	TOTAL
Actual	11	6	18	15	14	19	83
Target	51	51	51	51	51	51	306
%	22%	12%	35%	29%	27%	37%	27%



Commentary

During the first half of the year 2021-22, Fire Safety Enforcement Officers (FSEOs) completed 83 Fire Safety Enforcement Audits which equates to 27% of the target for the year. Covid-19 restrictions impacted significantly upon our ability to carry out physical audits of premises, with a revised 'remote audits' process being developed nationally which is more time consuming to complete. Additional factors also contribute to our ability to complete 100% of audits such as staff undertaking development in post, the number of Premises Fire Safety complaints received, and the extent of interaction required with responsible persons.

In line with the Prevention and Protection strategy all mandatory premises within the Highland area are subject to a Fire Safety Enforcement Audit.

Mandatory premises are those falling within one of the following categories:

- All care home, school care accommodation and secure accommodation services registered with the Care inspectorate
- All NHS hospitals; and private hospitals and hospices registered with Healthcare Improvement Scotland
- All Houses in Multiple Occupation (HMOs) in accordance with the licensing cycle of the Local Authority
- All premises previously assessed as presenting a 'very high' or 'high' risk following an audit by a Fire Safety Enforcement Officer from the previous eight Scottish Fire and Rescue Service arrangements

In addition to the auditing of the mandatory premises, FSEOs are routinely involved in the consultation for new applications and renewals across a wide range of licences issued by the local authority, where necessary to do so, as well as conducting a post fire audit in any relevant premises experiencing a fire incident.

Domestic Fire Safety and Unintentional Harm - Home Fire Safety Visits (HFSV)

MONTHLY	Apr	May	Jun	Jul	Aug	Sep	Totals
Actual Visits	59	174	163	166	172	166	900
Target Visits	333	333	333	334	334	334	2001
%	18%	52%	49%	50%	51%	50%	45%

High	42	151	145	131	128	131	728
Medium	13	18	14	27	31	27	130
Low	4	5	4	8	13	8	42

Commentary

Firefighters and Community Safety Engagement staff within Highland area delivered a total of 900 home fire safety visits in during the first 6 months of 2021-22 which represents 45% of the target for the period. During the reporting period Covid-19 restrictions predominantly resulted in 'physical' home fire safety visits only being available to those deemed at highest risk and to those at risk of fire based crime in order to prevent potential for transfer of Covid-19 between people and premises. The statistics provided therefore do not reflect the remote contact made with those requesting home fire safety visits where guidance and advice has been provided by phone.

The visits carried out can be further broken down into 728 (81%) high risk visits, 130 (14%) medium risk visits and 42 (5%) low risk visits. Across SFRS Highland consistently has one of the highest percentages of high risk visits. The focus on visits to the most high risk homes ensures that our resources are targeted towards the point of greatest impact, and that during Covid-19 restrictions both householders and personnel have been put at least risk.

The Service is working closely with other agencies and partners in identifying those most at risk in our communities and routinely share risk identification skills and information to support the wider CPP risk reduction strategies e.g. fire safety and falls prevention.

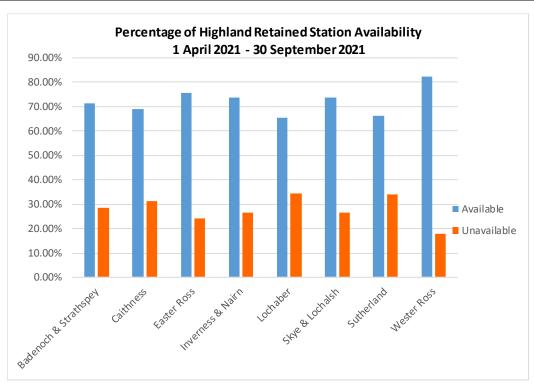
SFRS national media campaigns such as 'Make the Call' have sought to target those at highest risk, and our online resources have allowed individuals to undertake remote home safety risk assessments resulting in bespoke downloadable guidance to ensure they can remain as safe as possible within their own homes.

To arrange a free home fire safety visit please visit: www.firescotland.gov.uk, telephone 0800 0731 999 or text "Check" to 61611.

Proportion of Station Hours Available for Emergency Response

Retained Station Availability - 1 April 2021 - 30 September 2021

	Badenoch &	Caithness	Easter Ross	Inverness &	Lochaber	Skye &	Sutherland	Wester Ross
	Strathspey			Nairn		Lochalsh		
Available	71.45%	68.79%	75.78%	73.57%	65.59%	73.62%	66.02%	82.23%
Unavailable	28.55%	31.21%	24.22%	26.43%	34.41%	26.38%	33.98%	17.77%



Commentary

The Service uses a Retained Availability system for staff who work on the Retained Duty System (RDS) to record when station staff are off-call, and how this affects the availability of each stations fire appliances.

The chart shows that the availability of stations across Highland during the first 6 months of the year 2021-22.

Despite the many and varied challenges of the Covid-19 pandemic our RDS and Volunteer staff have worked hard to ensure that they maximise the operational availability of fire appliances across Highland as well as contributing positively to Symptomatic Covid-19 testing arrangements across 14 Fire Stations. Additionally, our premises have been utilised for vaccinations and as locations for Mobile Testing Units (MTUs).

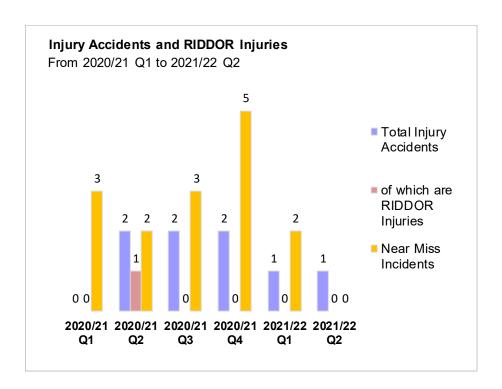
The Service works closely with employers and RDS staff to support an improvement in availability. However, we do recognise the challenges faced by RDS staff when combining primary employment and their operational availability across the communities in Highland area. Within Highland additional investment in new recruitment materials has resourced banners for every RDS and Volunteer Fire Station, pop up banners and signage for events upon easing of Covid-19 restrictions, and introduced new, localised social media recruitment engagement.

The Service introduced a new and improved RDS recruitment process across Scotland on 21 November 2016. This process is no longer campaign based and will remain permanently live and is intended to reduce recruitment timescales from application to appointment providing all criteria are passed. Further work is being undertaken to enable local managers to directly support potential Firefighters within our communities and this has been strengthened through the introduction of RDS and Volunteer Support Watch Commander posts being introduced over a 3 year period. As well as supporting existing RDS and Volunteer staff, these posts assist with recruitment and in ensuring the operation availability of our appliances across Highland.

The Service is actively recruiting in a number of key communities in line with the new process to improve station and fire appliance availability. The following hyperlink takes you to the Service Recruitment website: www.myjobscotland.gov.uk

Injury Accidents

	2020/21 Q1	2020/21 Q2	2020/21 Q3	2020/21 Q4	2021/22 Q1	2021/22 Q2
Total Injury Accidents	0	2	2	2	1	1
of which are RIDDOR Injuries	0	1	0	0	0	0
Near Miss Incidents	3	2	3	5	2	0



Commentary

The Service aims to reduce the number of accidents that result in injury, and in particular the number of more serious injuries which must be reported to the Health & Safety Executive under the Reporting of Incidents Diseases and Dangerous Occurrence Regulations 1995 (RIDDOR). From 6 April 2012, the Fire and Rescue Service must report any incident which results in an absence from work of seven days or more.

We actively encourage the reporting of near misses as identification of sources of potential harm before injury occurs to allow proactive action to be taken.

The graph shows the number of injury accidents and the number of those which were RIDDOR injuries within the Service, and compares the figures for reporting Quarters over the last year. The low levels of total number of injury accidents is to be welcomed, as is the continued low amount of RIDDOR injuries. The relatively steady number of near-miss incident reporting is not necessarily an indication of safer community fire stations and workplaces. Pro-active near-miss reporting is encouraged amongst staff throughout Highland area to identify and reduce risks, thereby creating a positive safety culture and reducing the likelihood of accidents and injuries.

Station Availability and Staff Levels

Caithness Local Committee - 2021/22

Availability	Male	Female	Staff
%			
71%	8	0	8
58%	9	0	9
N/A	5	1	6
100%	47	2	10
89%	17	2	19
100%	10	4	20
79%	19	1	20
	% 71% 58% N/A 100% 89% 100%	% 71% 8 58% 9 N/A 5 100% 17	% 71% 8 0 58% 9 0 N/A 5 1 100% 17 2 100%

Caithness Local Committee Totals	58	4	62

Sutherland Local Committee - 2021/22

e Female	Staff
5 0	5
5 1	6
1 0	11
8 0	8
1 0	11
9 0	9
8 1	9
8 1	9
2 2	4
6 2	8
3 0	3
_	

Sutherland Local Committee Totals	76	7	83	

City of Inverness Local Committee - 2021/22

Availability	Male	Female	Staff
%			
71%	8	0	8
13%	3	0	3
99%	9	1	10
92%	8	2	10
59%	6	0	6
85%	12	0	12
N/A	65	6	71
	71% 13% 99% 92% 59% 85%	71% 8 13% 3 99% 9 92% 8 59% 6 85% 12	71% 8 0 13% 3 0 99% 9 1 92% 8 2 59% 6 0 85% 12 0

City of Inverness Local Committee Totals 111 9 12	City of Inverness Local Committee Totals		111	9	120
---	--	--	-----	---	-----

Station Availability and Staff Levels

Badenoch & Strathspey Local Committee - 2021/22

Station	Availability	Male	Female	Staff
	%			
Aviemore	83%	8	1	9
Carrbridge (CRU)	N/A	6	1	7
Grantown – 1 st Appliance	86%	11	2	13
Grantown – 2 nd Appliance	77%	''	2	13
Kingussie	94%	10	0	10
Nethybridge (CRU)	N/A	0	0	0
Newtonmore (CRU)	N/A	10	0	10
Dadamach & Ctuathanass Lacal Committee Tatala		15	4	40

Badenoch & Strathspey Local Committee Totals	45	5 4	49
--	----	-----	----

Nairn Local Committee - 2021/22

Station	Availability	Male	Female	Staff
	%			
Nairn – 1 st Appliance	98%	18	1	19
Nairn – 2 nd Appliance	71%	10	'	19

Nairn Local Committee Totals	18	1	19

Lochaber Local Committee - 2021/22

Station	Availability	Male	Female	Staff
	%			
Acharagia	36%	4	0	
Acharacle		4	0	4
Fort William – 1 st Appliance	100%	22	1	23
Fort William – 2 nd Appliance	98%	22	'	23
Kilchoan	40%	3	1	4
Kinlochleven – 1 st Appliance	84%	10	2	12
Kinlochleven – 2 nd Appliance	23%	10		12
Lochaline	52%	2	5	7
Mallaig	89%	6	0	6
Muck (CRU)	N/A	0	2	2
Spean Bridge (CRU)	N/A	7	0	7
Strontian	68%	7	2	9
Lochaber Local Committee Totals		61	13	74

Station Availability and Staff Levels

Ross and Cromarty Local Committee - 2021/22

Station	Availability			Staff	
	%				
Achiltibuie	39%	5	0	5	
Applecross	65%	4	1	5	
Aultbea	95%	9	0	9	
Balintore (CRU)	N/A	7	0	7	
Cromarty (CRU)	N/A	4	2	6	
Dingwall - 1st Appliance	100%	20	0	200	
Dingwall - 2nd Appliance	80%	20	0	20	
Fortrose	75%	5	2	7	
Gairloch	86%	6	2	8	
Glenelg	88%	7	1	8	
Invergordon - 1st Appliance	99%	1.1	4	15	
Invergordon - 2nd Appliance	52%	14	'	15	
Kinlochewe	57%	6	0	6	
Kyle	96%	9	0	9	
Lochcarron	70%	5	0	5	
Ratagan (CRU)	N/A	0	0	0	
Tain	93%	12	0	12	
Torridon	84%	5	3	8	
Ullapool - 1st Appliance	100%	40	4	200	
Ullapool - 2nd Appliance	91%	16	4	20	
Ross and Cromarty Local Committee Totals		134	16	150	

Skye and Raasay Local Committee - 2021/22

Station	Availability	Male	Female	Staff	
	%				
Broadford	78%	6	1	7	
Dunvegan	71%	6	1	7	
Portree	99%	7	0	7	
Raasay	97%	7	0	7	
Staffin	14%	3	1	4	
Uig	46%	6	0	6	

Skye and Raasay Local Committee Totals		35	3	38	
--	--	----	---	----	--

Operational Activity by Ward Areas

The figures shown are the number of incidents attended from 1 April to 30 September 2021.

		Fir	es	Chimney Fire	False	Alarm	Special S	Services	
Reporting Period Apr-Sept	WARDS	Primary	Secondary	Chimney Fire	Unwanted Fire Alarm Signal	Other	Road Traffic Collision	Other	Totals
2021-22	Aird & Loch Ness	18	4	4	20	24	9	7	86
2021-22	Badenoch & Strathspey	9	7	3	34	34	10	18	115
2021-22	Black Isle	8	1	2	8	17	2	8	46
2021-22	Caol & Mallaig	3	31	5	21	13	4	7	84
2021-22	Cromarty Firth	6	9	0	36	20	4	13	88
2021-22	Culloden & Ardersier	6	5	0	19	14	3	7	54
2021-22	Dingwall & Seaforth	11	8	0	22	23	1	10	75
2021-22	East Sutherland & Edderton	4	8	5	21	34	4	11	87
2021-22	Eilean a'Cheo	9	7	3	22	19	4	12	76
2021-22	Fort William & Ardnamurchan	12	32	1	44	32	7	10	138
2021-22	Inverness Central	11	3	0	53	74	0	24	165
2021-22	Inverness Millburn	8	1	0	90	26	2	10	137
2021-22	Inverness Ness-Side	2	1	0	28	12	0	12	55
2021-22	Inverness South	5	7	0	52	10	5	4	83
2021-22	Inverness West	4	3	1	65	26	1	12	112
2021-22	Nairn & Cawdor	9	15	2	33	26	2	16	103
2021-22	North, West & Central Sutherland	4	10	0	14	4	1	5	38
2021-22	Tain & Easter Ross	8	7	2	5	19	4	6	51
2021-22	Thurso & Northwest Caithness	12	11	0	22	26	3	14	88
2021-22	Wester Ross, Strathpeffer & Lochalsh	19	12	3	24	19	5	17	99
2021-22	Wick & East Caithness	7	9	2	21	23	5	16	83
	TOTALS	175	191	33	654	495	76	239	1,863

UFAS - Property Type	Apr-Sept 2021
Hospital	70
Hotel/motel	66
Nursing/Care Home	58
Infant/primary school	28
Children's Residential Home	27
Offices and call centres	26
Secondary school	24
Sheltered Housing	19
Student Hall of Residence	17

3. Glossary

Primary Fire

Primary fires include all fires in non-derelict buildings and outdoor structures or any fires involving casualties or rescues or any fires attended by five or more appliances.

Secondary Fires

Secondary fires are the majority of outdoor fires including grassland and refuse fires unless they involve casualties or rescues, property loss or if five or more appliances attend. They include fires in derelict buildings but not chimney fires.

Accidental Dwelling Fires

Building occupied by households, excluding hotels, hostels and residential institutions. In 2000, the definition of a dwelling was widened to include any non-permanent structure used solely as a dwelling, such as caravans, houseboats etc. Caravans, boats etc. not used as a permanent dwelling are shown according to the type of property. Accidental includes fires where the cause was not known or unspecified.

Fire Fatality

A person whose death is attributed to a fire is counted as a fatality even if the death occurred weeks or months later.

Fire Casualty

Non-fatal casualties, injured as a direct result of a fire attended by the service. Includes those who received first aid at the scene and those who were recommended to go for a precautionary check. Does not include injuries to fire service personnel.

Deliberate Fire

Fires where deliberate ignition is suspected.

Special Services

Special Services are non-fire incidents requiring the attendance of an appliance or officer. The Fire (Scotland) Act 2005 placed a statutory duty on FRS to attend fires and road traffic accidents. It also included an additional function order that covers non-fire incidents such as rescues from collapsed buildings or serious flooding.

CPP

Community Planning Partnership.

HOIP

Highland Outcome Improvement Plan.

RTC

Road Traffic Collision

UFAS

Unwanted Fire Alarm Signals

RDS

Retained Duty System – Staff who are employed on a retained (part time basis) and provide an emergency response within a local area

CRU

Community Response Unit - Staff who provide a specific role within a local area e.g. attending RTC or Wildfire type incidents

CSE

Community Safety Engagement - Staff providing a local prevention and protection role and deliver fire safety advice and information

PDIR

Post Domestic Incident Response – A targeted delivery of key home fire safety advice and information to the local community and residents following a dwelling house fire

